

Managing electrical risks in the workplace

Code of Practice

2021





PN12643 ISBN Creative Commons
This copyright work is licensed under a Creative Commons Attribution-Noncommercial 4.0 International licence. To view a copy of this licence, visit creativecommons.org/licenses. In essence, you are free to copy, communicate and adapt the work for non-commercial purposes, as long as you attribute the work to Safe Work Australia and abide by the other licence terms.

Table of contents

Legislative framework	5
Foreword	5
1. Introduction	7
1.1 What are electrical risks?	7
1.2 What is electrical work?	7
1.3 Who must manage electrical risks?	9
1.4 What is involved in managing electrical risks at the workplace?	12
2. The risk management process	14
2.1 Identifying the hazards	14
2.2 Assessing the risks	15
2.3 Controlling the risks	16
2.4 Maintaining and reviewing control measures	17
3. Specific hazards and control measures	19
3.1 Unsafe electrical equipment and electrical installations at the workplace	19
3.2 Inspecting and testing electrical equipment	20
3.3 Safety switches	21
4. Working de-energised	26
4.1 General principles—verification of de-energised electrical equipment	26
4.2 Work on cables (including cutting cables)	27
5. Isolation, locking off and access	28
5.1 Securing the isolation	28
Tagging systems	31
5.2 Altering isolation for testing, fault finding and re-energising	33
5.3 Restoring power	33
5.4 Leaving unfinished work	33
6. Energised electrical work	34
6.1 Prohibition on energised electrical work	34
6.2 Planning and preparation	35
6.3 Carrying out energised electrical work	36
6.4 Particular energised electrical work—testing and fault finding	40
7. Working near energised electrical parts	41
7.1 Planning and preparation	41
7.2 Carrying out work near energised electrical parts	41
8. Tools and equipment	43
8.1 Maintenance and inspection	43
8.2 Ladders, scaffolds and similar equipment	43
8.3 Insulating barriers and insulating mats	44

8.4 Test instruments	44
8.5 Personal protective equipment	45
9. High voltage electrical work	47
9.1 Additional risks associated with high voltage	47
9.2 Planning for high voltage installation work	47
Appendix A—Glossary	48
Appendix B—Advantages and disadvantages of non-portable and porta switches	•
Non-portable safety switches	51
Non-portable safety switches installed at the main switchboard	51
Non-portable safety switches installed at a socket outlet	51
Portable safety switches	52
Portable safety switches—portable plug type	52
Portable safety switches —portable stand-alone unit	52
Appendix C—Risks associated with electrical work	54
Appendix D—Preventative actions checklist	60

Legislative framework

The *Electrical Safety Act 2002* (the ES Act) is directed at eliminating the human cost to individuals, families and the community of death, injury and destruction that can be caused by electricity. The ES Act establishes a legislative framework for preventing persons from being killed or injured by electricity, and preventing property from being destroyed or damaged by electricity. The ES Act places the primary electrical safety duty on a person conducting a business or undertaking, who must ensure the business or undertaking is conducted in a way that is electrically safe. Duties are also placed on officers of a person conducting a business or undertaking, workers and other persons at a workplace, as well as electricity entities, designers, manufacturers, importers, suppliers, installers, repairers and persons in control of electrical equipment.

The Work Health and Safety Act 2011 (WHS Act) requires persons who have a duty to ensure health and safety to 'manage risks' by eliminating health and safety risks so far as is reasonably practicable, and if it is not reasonably practicable to do so, to minimise those risks so far as is reasonably practicable. The WHS Act provides a framework to protect the health, safety and welfare of all workers at work. It also protects the health and safety of all other people who might be affected by the work. The WHS Act places the primary health and safety duty on a person conducting a business or undertaking, who must ensure, so far as is reasonably practicable, the health and safety of workers at the workplace. Duties are also placed on officers of a person conducting a business or undertaking, workers and other persons at a workplace.

In terms of electrical safety, where the ES Act and the WHS Act both apply, the ES Act takes precedence.

Foreword

This Code of Practice on how to manage electrical risks in workplaces is made under section 44 of the ES Act. A code of practice is a practical guide to achieving the standards of electrical safety required under the ES Act and the Electrical Safety Regulation 2013 (the ES Regulation). A code of practice applies to anyone who has an electrical safety duty in the circumstances described in the code. In most cases, following a code of practice would achieve compliance with the electrical safety duties in the ES Act, in relation to the subject matter of the code. Like regulations, codes of practice deal with particular issues and do not cover all hazards or risks that may arise.

Health and safety and electrical safety duties require duty holders to consider all risks associated with work, not only those for which regulations and codes of practice exist. Codes of practice are admissible in court proceedings under the ES Act and ES Regulation. Courts may regard a code of practice as evidence of what is known about a hazard, risk or control and may rely on the code in determining what is reasonably practicable in the circumstances to which the code relates.

Compliance with the ES Act and ES Regulation may be achieved by following another method, such as a technical or an industry standard, if it provides an equivalent or higher standard of electrical safety than the code. An inspector may refer to a code of practice when issuing an improvement or electrical safety protection notice. This Code of Practice is based on the model code of practice of the same name developed by Safe Work Australia under the Council of Australian Governments' Inter-Governmental Agreement for Regulatory and Operational Reform in Occupational Health and Safety for adoption by the Commonwealth, state and territory governments.

Scope and application

This Code is intended to be read by a person conducting a business or undertaking (PCBU). It provides practical guidance to PCBUs on managing electrical risks in the workplace. It applies to all workplaces where a PCBU:

- has management or control of electrical equipment, including electrical installations
- carries out electrical work on or near energised electrical equipment, including electrical installations.

This Code does not apply to:

- electrical work on extra-low voltage electrical equipment, including extra-low voltage electrical installations
- electrical work on high voltage equipment after switching, isolation, short circuiting and earthing, subject to summary guidance in Chapter 9 of this Code
- the manufacture of electrical equipment
- · automotive electrical work
- work that is not electrical work carried out on telephone, communication and data systems
- repair of consumer electrical equipment when unplugged from any electrical socket outlet.

'Extra-low voltage' means voltage that does not exceed 50 volts alternating current (50 V a.c.) or 120 volts ripple-free direct current (120 V ripple free d.c.).

How to use this Code of Practice

This Code should be read in conjunction with the ES Act, the ES Regulation, the WHS Act, the Work Health and Safety Regulation 2011 (the WHS Regulation) and other relevant codes of practice.

In providing guidance, the word 'should' is used in this Code to indicate a recommended course of action, while 'may' is used to indicate an optional course of action. The terms 'health and safety' and 'work health and safety' are used in this Code to indicate a wider application than just 'electrical safety'. However, 'electrical safety' should be taken as being included when the terms 'health and safety' and 'work health and safety' are used.

This Code also includes various references to provisions of the ES Act, the ES Regulation, the WHS Act and the WHS Regulation which set out the legal requirements. These references are not exhaustive. The words 'must', 'requires' or 'mandatory' indicate that a legal requirement exists and must be complied with.

This Code also includes various references to standards (using the designated 'AS') and joint standards (using the designated 'AS/NZS'). In this Code, unless otherwise stated, a reference to a standard (or joint standard) is a reference to that standard (or joint standard) as in force from time to time under that designation. For example, 'AS/NZS 3000' is a reference to the joint standard that is currently in force under that designation.

Key terms used in this Code are defined at Appendix A.

1. Introduction

1.1 What are electrical risks?

Electrical risks are risks of death, shock or other injury caused directly or indirectly by electricity. The most common electrical risks and causes of injury are:

- electric shock causing injury or death. The electric shock may be received by direct or indirect contact, tracking through or across a medium, or by arcing. For example, electric shock may result from indirect contact where a conductive part that is not normally energised (such as a metal toaster body or a fence) becomes energised due to a fault
- fire (such as fire resulting from an electrical fault), arcing or explosion causing burns. These
 injuries are often suffered because arcing or explosion or both occur when high fault currents
 are present
- electric shock from 'step-and-touch' potentials
- toxic gases causing illness or death. Burning and arcing associated with electrical equipment may release various gases and contaminants.

Even the briefest contact with electricity at 50 volts for alternating current (V A.C.) or 120 volts for direct current (V D.C.) can have serious consequences for a person's health and safety. High voltage shocks (involving more than 1000 V A.C. or 1500 V D.C.) can cause contact burns and damage to internal organs.

Electric shocks may also lead to other injuries, including falls from ladders, scaffolds or other elevated work platforms. Other injuries or illnesses may include muscle spasms, palpitations, nausea, vomiting, collapse and unconsciousness.

Workers using electricity may not be the only ones at risk—faulty electrical equipment and poor electrical installations can lead to fires that may also cause death or injury to others.

1.2 What is electrical work?

ES Act section 18

Meaning of electrical work

Electrical work means:

- connecting electricity supply wiring to electrical equipment or disconnecting electricity supply wiring from electrical equipment; or
- manufacturing, constructing, installing, removing, adding, testing, replacing, repairing, altering or maintaining electrical equipment or an electrical installation

Electrical work does not include:

- work that involves connecting electrical equipment to an electricity supply by means of a flexible cord plug and socket outlet
- work on a non-electrical component of electrical equipment, if the person carrying out the work is not exposed to an electrical hazard
- replacing electrical equipment or a component of electrical equipment if that task can be safely performed by a person who does not have expertise in carrying out electrical work
- assembling, making, modifying or repairing electrical equipment in a workplace under the Work Health and Safety Act 2011 that is prescribed under a regulation for this paragraph, if that is the principal manufacturing process at the workplace, and arrangements are in place, and are detailed in written form, for ensuring that:
 - the work is done safely and competently
 - o the equipment is tested to ensure compliance with relevant standards;
- building or repairing ducts, conduits or troughs (channels) where electrical wiring will be or is installed, if:
- the channels are not intended to be earthed; and
- · wiring installed in the channels is not energised; and

- the work is done under the supervision of a person licensed to perform electrical installation work
- locating or mounting electrical equipment, or fixing electrical equipment in place, if this task is not performed in relation to the connection of electrical equipment to an electricity supply
- assisting a licensed electrical worker to carry out electrical work, on electrical equipment under the direct supervision of the electrical worker, if the assistance does not involve physical contact with any energised electrical equipment
- carrying out electrical work, other than work on energised electrical equipment, in order to meet
 eligibility requirements in relation to becoming a licensed electrical worker and only if the work
 is prescribed under a regulation for this paragraph
- building, under the supervision of an electricity entity, an overhead electric line on structures that do not already carry an energised overhead electric line
- laying, cutting or sealing underground cables that are part of the works of an electricity entity before the initial connection of the cables to an electricity source;
- recovering underground cables that are part of the works of an electricity entity after disconnection from an electricity source
- altering, repairing, maintaining or recovering an overhead electric line that is part of the works
 of an electricity entity, if the work is performed under the entity's supervision and:
 - o if the line is not on supports supporting another electric line—the line has been isolated from an electricity source so that the closure of a switch cannot energise the section of the line where work is being done; or
 - o if the line is on supports supporting another electric line—both lines have been isolated from an electricity source so that the closure of a switch cannot energise the section of the line where the work is being done or an adjacent section of the other line
- erecting structures for the support of electrical equipment;
- locating, mounting or fixing in place electrical equipment, other than:
 - making or terminating electrical connections to the equipment; or
 - o installing supply conductors that will connect the equipment to a supply of electricity
- maintaining the structural parts of the electrical traction system on a railway, other than overhead electric lines, that forms part of the works of an electrical entity, if the work is structural work performed under a safe system of work
- connecting an item of prescribed electrical equipment to existing equipment if—
 - that task can be safely performed by a person who does not have expertise in carrying out electrical work; and
 - after they are connected, the item of prescribed electrical equipment and the existing equipment remain—
 - controlling, generating, supplying, transforming or transmitting electricity at extra low voltage; or
 - operating by electricity at extra low voltage; and
 - the prescribed electrical equipment is not located in an area in which the atmosphere presents a risk to health and safety from fire or explosion; and
 - the prescribed electrical equipment is not, and is not part of, a cathodic protection system:
- disconnecting an item of prescribed electrical equipment from existing equipment if—
 - that task can be safely performed by a person who does not have expertise in carrying out electrical work; and
 - before they were disconnected, the item of prescribed electrical equipment and the existing equipment were—
 - controlling, generating, supplying, transforming or transmitting electricity at extra low voltage; or
 - operated by electricity at extra low voltage; and
 - the prescribed electrical equipment is not located in an area in which the atmosphere presents a risk to health and safety from fire or explosion; and
 - the prescribed electrical equipment is not, and is not part of, a cathodic protection system.

1.3 Who must manage electrical risks?

There are a number of duty holders who have a role in managing electrical risks. These include:

- persons conducting a business or undertaking (PCBUs)
- persons in control of electrical equipment, designers, manufacturers, importers, installers and suppliers of electrical equipment, substances or structures
- officers.

Workers and other persons at the workplace also have duties under the WHS Act, such as the duty to take reasonable care for their own electrical safety at the workplace.

A person can have more than one duty and more than one person can have the same duty at the same time.

Early consultation and identification of risks can allow for more options to eliminate or minimise risks and reduce the associated costs.

Person conducting a business or undertaking

ES Act section 30

Primary duty of care

ES Regulation section 11

Risk management

A **person conducting a business or undertaking** has the primary duty under the ES Act to ensure the person's business or undertaking is conducted in a way that is electrically safe.

This duty includes:

- ensuring that all electrical equipment used in the conduct of the person's business or undertaking is electrically safe
- if the person's business or undertaking includes the performance of electrical work, ensuring the electrical safety of all persons and property likely to be affected by the electrical work
- if the person's business or undertaking includes the performance of work, whether or not electrical work, involving contact with, or being near to, exposed parts, ensuring persons performing the work are electrically safe.

The ES Regulation includes more specific requirements for PCBUs to manage the risks of hazards associated with electrical risks at the workplace. The ES Regulation also specifies safety switch requirements for certain type of work at a workplace (e.g. for manufacturing work).

PCBUs carrying out electrical work must comply with the prohibition on electrical work on energised electrical equipment subject to the defined exceptions. PCBUs should ensure electrical installation work is carried out by qualified licensed persons and testing and compliance requirements are met.

PCBUs have a duty to consult workers about work health and safety and may also have duties to consult, cooperate and coordinate with other duty holders.

Designers, manufacturers, importers, suppliers and installers

ES Act section 31

Duty of person conducting business or undertaking that designs electrical equipment or an electrical installation

ES Act section 32

Duty of person conducting business or undertaking that manufactures electrical equipment

ES Act section 33

Duty of person conducting business or undertaking that imports electrical equipment structures

ES Act section 34

Duty of person conducting business or undertaking that supplies electrical equipment

ES Act section 35

Additional duties of designer, manufacturer, importer or supplier or electrical equipment

ES Act section 36

Duty of installer of electrical equipment or electrical installation

Designers of electrical equipment or electrical installations must ensure, the electrical equipment or electrical installation is designed to be electrically safe.

Manufacturers of electrical equipment must ensure that the electrical equipment, when made, is electrically safe This duty includes examining and testing the electrical equipment to ensure it is electrically safe.

Importers of electrical equipment must ensure the electrical equipment is electrically safe. The duty includes ensuring the electrical equipment is designed to be electrically safe and is tested and examined to ensure it is electrically safe.

Suppliers of electrical equipment must ensure that when the electrical equipment leaves the supplier, it is accompanied by information about the way the electrical equipment must be used to ensure its use is electrically safe.

Installers of electrical equipment and installations must ensure, the way in which the electrical equipment or electrical installation is installed is electrically safe. The duty includes ensuring the electrical equipment or electrical installation is electrically safe following installation (this includes testing and examination).

Persons in control of electrical equipment must ensure the electrical equipment is electrically safe.

Officers

ES Act section 38A

Duty of officers

Officers (e.g. company directors), have a duty to exercise due diligence to ensure the PCBU complies with the ES Act and ES Regulation. This includes taking reasonable steps to ensure that the business or undertaking has and uses appropriate resources and processes to eliminate or minimise electrical risks at the workplace.

Workers

ES Act section 39

Duties of worker

Workers have a duty to take reasonable care for their own electrical safety and to not adversely affect the electrical safety of other persons. Workers must comply with reasonable instructions, as far as they are reasonably able, and cooperate with reasonable electrical safety policies or procedures that have been notified to workers. This means that if electrical equipment or personal protective equipment (PPE) is provided by the PCBU, the worker must use it, so far as they are reasonably able, in accordance with the information, instruction and training provided about its use.

Other persons in the workplace

ES Act section 40

Duties of other persons at the workplace

Other persons at the workplace, like visitors, must take reasonable care for their own electrical safety and must take care not to adversely affect other people's electrical safety. They must comply, so far as they are reasonably able, with reasonable instructions given by the PCBU to allow that person to comply with the ES Act.

Duty holders may also have other legal obligations under Commonwealth, state or territory electrical safety legislation.

1.4 What is involved in managing electrical risks at the workplace?

ES Regulation section 11

Risk Management

WHS Regulation section 34

Duty to identify hazards

WHS Regulation section 35

Managing risks to health and safety

WHS Regulation section 36

Hierarchy of control measures

WHS Regulation section 37

Maintenance of control measures

WHS Regulation section 38

Review of control measures

This Code provides guidance on how to manage electrical risks in the workplace using the following systematic process:

- Identify hazards—find out what could cause harm.
- Assess risks, if necessary—understand the nature of the harm that could be caused by the
 hazard, how serious the harm could be and the likelihood of it happening. This step may not be
 necessary if you are dealing with a known risk with known controls.
- Eliminate risks so far as is reasonably practicable.
- Control risks—if it is not reasonably practicable to eliminate the risk, implement the most
 effective control measures that are reasonably practicable in the circumstances in accordance
 with the hierarchy of control measures, and ensure they remain effective over time.
- Review control measures to ensure they are working as planned.

Further guidance on the general risk management process is in the How to manage work health and safety risks Code of Practice.

Information, training, instruction and supervision

WHS Act section 19

Primary duty of care

WHS Regulation section 39

Provision of information, training and instruction

The WHS Act requires a PCBU to, so far as is reasonably practicable, provide information, training, instruction or supervision that is necessary to protect all persons from risks to their health and safety arising from work carried out as part of the conduct of the business or undertaking.

The PCBU must ensure that information, training and instruction provided to a worker are suitable and adequate having regard to:

- the nature of the work carried out by the worker
- the nature of the risks associated with the work at the time of the information, training and instruction
- the control measures implemented.

The PCBU must also ensure, so far as is reasonably practicable, that the information, training and instruction are provided in a way that is readily understood by the people to whom it is provided.

Workers must be trained and have the appropriate skills to carry out a particular task safely. Training should be provided to workers by a competent person. Formal or on-the-job training may be required or appropriate, depending on the circumstances.

Examples of training are:

- induction training—to ensure new starters or workers new to a job are trained on safe systems
 of work and other relevant health and safety matters
- supervisor and management training—to ensure that safety issues are appropriately managed at the workplace
- work-specific training—to ensure that workers carrying out particular work are trained on any electrical and other risks specific to the work, as appropriate
- ongoing or refresher training—to ensure that any training on work health and safety matters is repeated as appropriate on a periodic basis
- emergency procedure training—to ensure workers know what to do in the event of an emergency (e.g. procedures to follow if a person receives an electric shock)
- first aid training—to ensure appropriate procedures are followed for administering first aid (e.g. proper treatment for electric shock)
- electrical rescue and resuscitation training for safety observers.

Special needs of workers should be taken into account in deciding the structure, content and delivery of training, including literacy levels, work experience and specific skills required to carry out the work.

The risk management process

A person conducting a business or undertaking must manage risks by identifying reasonably foreseeable hazards that could give rise to risk, eliminating those risks so far as is reasonably practicable, or if that is not possible, minimising those risks by implementing control measures

2.1 Identifying the hazards

WHS Regulation section 34

Duty to identify hazards

The first step in the risk management process is to identify all hazards involved with electrical work. This involves finding things and situations that could potentially cause harm to people. Hazards generally arise from the following aspects of work and their interaction:

- physical work environment
- · equipment, materials and substances used
- work tasks and how they are performed
- work design and management.

Hazards may be identified by looking at the workplace and how work is carried out. It is also useful to talk to workers, manufacturers, suppliers and health and safety specialists and review relevant information, records and incident reports.

Hazards associated with electrical equipment or installations may arise from:

- the design, construction, installation, maintenance and testing of electrical equipment or electrical installations
- design change or modification
- inadequate or inactive electrical protection
- where and how electrical equipment is used. Electrical equipment may be subject to operating conditions that are likely to result in damage to the equipment or a reduction in its expected life span. For example, equipment may be at greater risk of damage if used outdoors or in a factory or workshop environment
- electrical equipment being used in an area in which the atmosphere presents a risk to health and safety from fire or explosion (e.g. confined spaces)
- the type of electrical equipment. For example, 'plug in' electrical equipment that is moved around from site to site, including extension leads, is particularly liable to damage
- the age of electrical equipment and electrical installations
- work carried out on or near electrical equipment or electrical installations, including electric overhead lines or underground electric services (e.g. work carried out in a confined space connected to plant or services).

Exposure to high electromagnetic fields may also present a potential hazard for workers with some medical conditions (e.g. pacemakers). You must inform workers and other persons at the workplace of any potential electromagnetic hazards at the workplace that may affect a medical condition. You must also manage risks to health and safety arising out of electromagnetic hazards, including eliminating the risk so far as is reasonably practicable. If that is not reasonably practicable you must minimise the risk so far as is reasonably practicable.

You can identify potential electrical hazards in a number of different ways including:

- talking to workers and observing where and how electrical equipment is used
- regularly inspecting and testing electrical equipment and electrical installations as appropriate
- reading product labels and manufacturers' instruction manuals
- talking to manufacturers, suppliers, industry associations, and electrical safety specialists
- reviewing incident reports.

2.2 Assessing the risks

A risk assessment involves considering what could happen if someone is exposed to a hazard and the likelihood of it happening. A risk assessment can help you determine:

- how severe a risk is
- whether any existing control measures are effective
- · what action you should take to control the risk
- how urgently the action needs to be taken.

Hazards have the potential to cause different types and severities of harm, ranging from minor discomfort to a serious injury or death.

Many hazards and their associated risks are well known and have well established and accepted effective control measures. In these situations, the second step in the process identified in <u>section 1.4</u> of this Code (to formally assess the risk) is not required. If after identifying a hazard you already know the risk and how to control it effectively, you may simply implement the controls.

In some circumstances, a risk assessment will assist to:

- identify which workers are at risk of exposure
- determine what sources and processes are causing the risk
- identify if and what kind of control measures should be implemented
- · check the effectiveness of existing control measures.

It may be possible to re-use a risk assessment in situations where all the hazards, tasks, things or circumstances are the same as for a previous risk assessment, and no worker or other person will be exposed to greater, additional or different risks.

To assess the nature and severity of risks associated with electrical hazards consider:

- What is the potential impact of the hazard?
 - How severe could the electrical hazard be? For example, direct contact causing electrocution, fire or explosion causing serious burns or death.
 - o How many people are exposed to the hazard?
- How likely is the hazard to cause harm?
 - Could it happen at any time or would it be a rare event?
 - o How frequently are workers exposed to the hazard?

Factors to consider when assessing the risks associated with electrical work are:

- the sources of electrical risks, including energy levels at the workplace
- the properties of electricity; electricity is particularly hazardous because electrical currents are not visible and do not have any smell or sound
- work practices and procedures and the nature of the electrical work to be carried out. (e.g. isolation to carry out maintenance)
- the competence, skill and experience of the person(s) carrying out the electrical work
- potential or actual high fault current levels (i.e. risks associated with arc flash)
- availability of isolation points
- the type of plant, machinery and equipment to be used
- availability of suitable test instruments
- availability of properly rated personal protective equipment (PPE)
- the workplace and working environment, for example:
 - o in and around trenches, pits and underground ducts
 - o ladders, scaffolds, portable pole platforms, elevating work platforms, poles and towers
 - confined spaces or atmospheres that present a risk to health and safety from fire or explosion
 - the conditions (e.g. wet weather)
 - o ability to safely rescue people.

Also consider individual workers' needs, for example:

- Is the worker experienced in, and have they been properly trained for the working conditions?
- Is the worker physically fit for the proposed work (e.g. are they able to climb to heights to work on an overhead conductor; are they mentally alert and not fatigued)?

- Does the worker have a visual or hearing impairment (e.g. do they have a visual colour deficiency or hearing loss)?
- Does the worker take medication that may increase their vulnerability when working in electrical environments?
- Is the worker working excessively long hours?
- Does the worker suffer from claustrophobia?

Appendix C may be used to assist with identifying hazards and assessing risks in carrying out electrical work.

Further guidance on the risk management process and the hierarchy of control measures is available in the How to manage work health and safety risks Code of Practice.

Risk assessment and working on energised equipment

ES Regulation section 22

How work is to be carried out

For work on energised electrical equipment, as a PCBU you must ensure that a risk assessment is conducted by a competent person and recorded prior to work commencing. For more information about energised electrical work see Chapter 6 of this Code.

2.3 Controlling the risks

WHS Regulation section 36

Hierarchy of control measures

Once hazards have been identified and the risks assessed, appropriate control measures must be put in place.

Hierarchy of control measures

The WHS Regulations require duty holders to work through the hierarchy of control measures when managing certain risks; however, it can be applied to any risk. The hierarchy ranks control measures from the highest level of protection and reliability to the lowest. Further guidance on the risk management process and the hierarchy of control measures is in the How to manage work health and safety risks Code of Practice.

Eliminating the risk

You must always aim to **eliminate the risk**. For example, you can eliminate significant electrical risks by designing-in or designing-out certain features to eliminate hazards and working deenergised rather than energised. That is why the ES Regulation prohibits energised electrical work subject to certain exceptions.

If eliminating the hazards and associated risks is not reasonably practicable, you must minimise the risk by one or more of the following:

- **Substitution**—minimise the risk by substituting or replacing a hazard or hazardous work practice with something that gives rise to a lesser risk. For example, it may be reasonably practicable to use extra-low voltage electrical equipment such as a battery-operated tool rather than a tool that is plugged in to mains electricity.
- **Isolation**—minimise the risk by isolating or separating the hazard or hazardous work practice from any person exposed to it. For example, it may not be reasonably practicable to eliminate energised electrical work altogether; however, even if it is necessary (for one of the legally permissible reasons) to work on an energised electrical part, it may be possible to de-energise the surrounding parts.
- **Engineering controls**—engineering controls are physical control measures to minimise risk. For example, insulation, guarding, and installing RCDs (commonly referred to as safety switches) to reduce the risk of receiving a fatal electric shock.

If risk remains, it must be minimised by implementing **administrative controls**, so far as is reasonably practicable. Administrative controls involve the use of safe work practices to control the risk, for example by providing suitable and adequate training; establishing exclusion zones; and use of permits and warning signs.

Any remaining risk must be minimised with suitable **PPE** (e.g. protective eyewear, insulated gloves, hard hats, aprons and breathing protection). The PPE should be rated for the work to be done. If working on energised equipment, the PPE must be able to protect the user from the maximum expected energy available at the work site.

Administrative control measures and PPE do not control the hazard at the source. They rely on human behaviour and supervision and used on their own tend to be the least effective in minimising risks. Reliance on administrative controls and PPE should only occur where other measures are not reasonably practicable or as an interim control while the preferred control measure is being implemented.

However, administrative controls such as procurement and personnel policies and procedures are important in relation to electrical risks, as they will help to ensure that electrical work is carried out by a worker with appropriate and current license for the work as required by law.

You should check that your chosen control measure does not introduce new hazards. The control measures you apply may change the way work is carried out. In these situations, you must consult your workers and develop safe work procedures, and provide your workers with training, instruction, information and supervision on the changes.

Chapters 3–5 of this Code provide information on control measures when working de-energised, and Chapters 6–7 on energised electrical work.

2.4 Maintaining and reviewing control measures

WHS Regulation section 38

Review of control measures

Control measures must be maintained so they remain fit for purpose, suitable for the nature and duration of work, and installed, set up and used correctly.

The control measures put in place to ensure electrical safety should be regularly reviewed to make sure they are effective. If the control measure is not working effectively it must be revised to ensure it is effective in controlling the risk.

You must review and as necessary revise a control measure so as to maintain, so far as is reasonably practicable, a work environment that is without risks to health or safety. For example:

- when the control measure does not control the risk so far as is reasonably practicable
- before a change at the workplace that is likely to give rise to a new or different risk to health or safety that the measure may not effectively control
- when a new relevant hazard or risk is identified
- when the results of consultation indicate that a review is necessary
- when a health and safety representative requests a review if that person reasonably believes that:
 - a circumstance in any of the above points affects or may affect the health and safety of a member of the work group represented by the health and safety representative
 - the control measure has not been adequately reviewed in response to the circumstance.

Common review methods include workplace inspection, consultation, testing and analysing records and data.

You can use the same methods as in the initial hazard identification step to check control measures. You must also consult your workers and their health and safety representatives.

The following questions will help you evaluate how well you are currently managing electrical risks in your workplace:

- Do you talk to your workers about electrical safety?
- Do any relevant new work methods or equipment have the potential to make work safer in your workplace? Are procedures for identifying electrical hazards in the workplace effective?
- Are electrical safety procedures followed?
- Do you encourage your workers to report electrical hazards?
- Do you regularly inspect and maintain your electrical equipment to identify safety problems?
- Do you fix or rectify identified electrical hazards in a timely manner?

If problems are found, go back through the risk management steps, review your information and make further decisions about risk control.

3. Specific hazards and control measures

As a person conducting a business or undertaking (PCBU) there is a range of things you should do to manage the risks to health and safety associated with electrical risks at the workplace. These include the following:

- ensure power circuits are protected by the appropriate rated fuse or circuit breaker to prevent overloading
- if the circuit keeps overloading, do not increase the fuse rating as this creates a fire risk due to overheating; instead, ensure the circuit is not re-energised until the reason for the overload has been determined by a competent person
- ensuring that leads, including cord extension sets and flexible cables, are arranged so they will
 not be damaged. For example, avoid running leads across the floor or ground, through
 doorways and over sharp edges, and use lead stands or insulated cable hangers to keep leads
 off the ground. In many heavy industries, cable protection ramps are used to protect cables
- not using leads and tools in damp or wet conditions unless they are specially designed for those conditions
- ensuring circuits where portable electrical equipment can be connected are protected by appropriate safety switches (as required by the ES Regulation) that are properly tested and maintained
- if safety switches, circuit breakers or other over current protective devices including fuses are triggered into operation, ensuring circuits are not re-energised until the reason for the operation has been determined by a competent person
- ensuring safety switches provide an effective control by regularly testing them.

3.1 Unsafe electrical equipment and electrical installations at the workplace

ES Regulation section 101

Unsafe electrical equipment

As a PCBU at a workplace, you must ensure that any unsafe electrical equipment at the workplace is disconnected or isolated from its electricity supply and, once disconnected, is not reconnected until it is repaired or tested by a competent person and found to be safe, or is replaced or permanently removed from use.

Electrical equipment is unsafe if there are reasonable grounds for believing it to be unsafe.

You should implement a safe system of work to deal with potentially unsafe electrical equipment at the workplace. This may include:

- requiring workers, if competent to do so, to undertake a check of the physical condition of the electrical equipment, including the lead and plug connections, prior to use
- taking the electrical equipment out of service if in doubt as to its safe condition, including at any time during use
- putting reporting arrangements in place to ensure, so far as is reasonably practicable, that supervisors or line managers are advised if a worker takes electrical equipment out of service for safety reasons.
- regular visual inspection can identify obvious damage, wear or other conditions that might make electrical equipment unsafe. Many electrical defects are detectable by visual inspection.

Unsafe electrical equipment should be labelled indicating it is unsafe and must not be used. This is to prevent inadvertent use before the electrical equipment has been tested, repaired or replaced.

3.2 Inspecting and testing electrical equipment

Regular visual inspection of electrical equipment helps determine whether it is electrically safe.

Visual inspection of electrical equipment may involve, in part:

- looking for obvious damage, defects or modifications to the electrical equipment, including accessories, connectors, plugs or cord extension sockets
- looking for discolouration that may indicate exposure to excessive heat, chemicals or moisture
- checking that flexible cords are effectively anchored to equipment, plugs, connectors and cord extension sockets
- looking for damage to flexible cords
- checking that operating controls are in good working order i.e. they are secure, aligned and appropriately identified
- checking that covers, guards, etc are secured and working in the manner intended by the manufacturer or supplier
- checking that ventilation inlets and exhausts are unobstructed
- checking that the current rating of the plug matches the current rating of the associated electrical equipment.

The nature and frequency of these inspections will vary depending on the nature of the work carried out in the workplace.

Inspection and testing

The ES Regulation requires certain items of electrical equipment to be inspected and tested (i.e. tested and tagged) at specific intervals. The interval required and the type of electrical equipment that must be inspected and tested depends on the nature of the work being carried out. The types of work include:

- construction work
- manufacturing work
- amusement work
- service/office work
- rural industry work.

ES Regulation, Part 6, Division 6 Specifies requirements for workplace electrical installations, including requirements for the inspection and testing of electrical equipment.

In addition to regular testing, electrical equipment should also be tested:

- after a repair or servicing that could affect the electrical safety of the equipment (i.e. undertaken by the person carrying out the repair or servicing before the return to service)
- before its first use if bought second hand.

New equipment

Brand new electrical equipment that has never been put into use (i.e. other than second-hand equipment) does not have to be tested before first use. It should, however, still be visually inspected to ensure that no damage occurred during transport, delivery, installation or commissioning.

If the electrical equipment is required to be tested regularly, take the necessary steps to ensure that it does not miss required tests. For example, by attaching a tag stating the date when the first electrical safety test is due.

Hire equipment

If you are hiring out electrical equipment you should ensure the equipment is inspected and tested in accordance with the requirements under the ES Regulation.

ES Regulation section 194 specifies requirements for persons conducting a business or undertaking hiring out electrical equipment.

Competency requirements for those carrying out inspection and testing of electrical equipment

Inspection and testing of electrical equipment must be carried out by a person who has acquired through training, qualification or experience, the knowledge and skills to carry out the task (i.e. be a 'competent person').

The competent person should also have the relevant test instruments to carry out inspection and testing and be competent to interpret the test results of any test instruments they use.

A competent person for inspecting and testing of electrical equipment should be able to:

- use the relevant test equipment safely and effectively
- understand electrical risks and appreciate the role that inspection and testing play in ensuring
- electrical safety
- understand AS/NZS 3760 In-service safety inspection and testing of electrical equipment
- understand AS/NZS 3012: Electrical installations Construction and demolition sites (if testing equipment for construction work)
- understand the legal requirements relevant to the work.

Some kinds of electrical testing must only be carried out by a licensed electrician. For example, testing requiring the dismantling of electrical equipment should only be carried out by a licensed electrical worker

ES Regulation section 66

An electrical license is not required under the ES Act for the following testing:

- the testing of electrical equipment by a competent person required under Section 194 or Part
 6, Division 6 of the ES Regulation
- the testing of electrical equipment by a person, other than testing mentioned above, if the testing does not interfere with the integrity of the electrical equipment.

For example:

- a person testing a safety switch in a domestic electrical installation by operating a test button on the safety switch
- a person using an appropriate voltmeter to measure voltage.

Additional or different competencies may be required for more complex kinds of testing outside the scope of AS/NZS 3760.

If in doubt over who is qualified to inspect or test equipment, advice should be obtained from a person qualified and experienced in electrical equipment testing (e.g. a licensed, electrical contractor or the regulator).

3.3 Safety switches

Electric shocks often result from people making contact with unprotected energised parts of electrical equipment and earth. Contact with energised parts may occur by touching:

- bare conductors
- internal parts of electrical equipment
- external parts of electrical equipment that have become energised because of an internal fault
- metallic or other conductive equipment that has inadvertently become live.

Contact with earth occurs through normal body contact with the ground or earthed metal parts.

Serious injuries and fatalities may be prevented by the use of properly installed and maintained safety switches. A safety switch is an electrical safety device designed to immediately switch off the supply of electricity when electricity 'leaking' to earth is detected at harmful levels. Safety switches offer high levels of personal protection from serious electric shock.

Safety switches work by continuously comparing the current flow in both the active (supply) and neutral (return) conductors of an electrical circuit. If the current flow becomes sufficiently unbalanced, some of the current in the active conductor is not returning through the neutral conductor and is leaking to earth. Safety switches are designed to quickly disconnect the electricity

supply when they sense harmful leakage, typically when it reaches 30 milliamps or a lesser amount. This ensures an electrical leak is detected and the electricity supply is disconnected before it can cause serious injury or damage.

When safety switches must be provided for use in workplaces

ES Regulation, Part 6, Division 6 Specifies requirements for workplace electrical installations including when safety switches must be provided.

Additional safety switch requirements may be included in other sections of the ES Regulation AS/NZS 3000 *Electrical Installations* (also known as Australian/News Zealand Wiring Rules), and AS/NZS 3012.

'Appropriate' safety switches

In the situations outlined above and subject to the exceptions listed, you must ensure, so far as is reasonably practicable, that any electrical risk associated with the supply of electricity to the electrical equipment through a socket outlet is minimised by the use of an appropriate safety switch.

The most 'appropriate' safety switch will depend on the workplace environment.

You may need to seek technical advice from a competent person about the kinds of safety switches that are appropriate for your workplace.

Non-portable ('fixed') and portable safety switches

Non-portable ('fixed') safety switches are safety switches that are installed at either the switchboard (see Figure 1) or a fixed socket outlet (see Figure 2).

Non-portable safety switches installed at the main switchboard protect the wiring connected to the safety switch and electrical equipment plugged into the protected circuit.

Non-portable safety switches installed at a fixed socket outlet provide protection to electrical equipment plugged into the outlet.

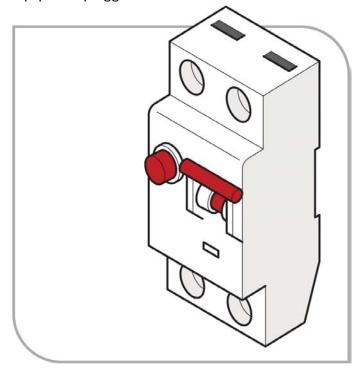


Figure 1: Switchboard safety switch unit




Figure 2: Fixed socket outlet safety switch unit

Portable RCDs (Figures 3 and 4) are generally plugged into a socket outlet and, depending on design, may protect one or more items of electrical equipment.

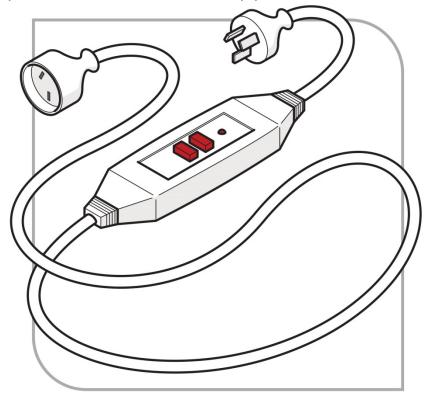


Figure 3: Portable RCD fitted directly to power cable

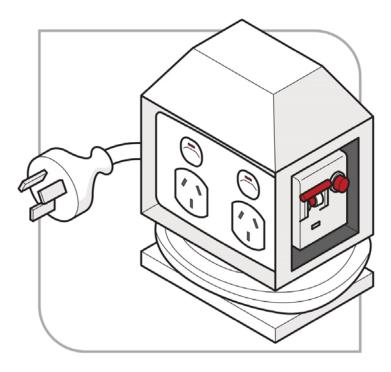


Figure 4: Portable safety switch protected power board

To assist with proper selection, further information about the advantages and disadvantages of different kinds of non-portable and portable safety switches is included in Appendix B—
Advantages and disadvantages of non-portable and portable safety switches.

Classes of safety switches

Safety switches are classified in AS/NZS 3190: Approval and test specification – Residual current devices (current-operated earth-leakage devices).

The two relevant types of safety switch are described in Table 1 below.

Table 1 Classes of safety switches—type, description and general guidance for use

Type	Description	General Guidance – Use
Type I	Type I safety switches have a residual current rating not exceeding 10 milliamps and a tripping time within 40 milliseconds.	Type I safety switches are the most sensitive and are required for electrical equipment that is directly connected to people (e.g. patients in hospitals or dental practices).
Type II	Type II safety switches have a residual current rating greater than 10 milliamps but not exceeding 30 milliamps and a tripping time within 300 milliseconds.	Type II safety switches are most suitable for personal protection against injury including electric shock.

Construction and demolition sites

For construction and demolition sites you must comply with AS/NZS 3012: *Electrical installations – Construction and demolition sites*.

Other legal requirements

Additional requirements for the installation of non-portable safety switches may also apply under local building and Queensland Electrical Safety Laws as set out in AS/NZS 3000: *Electrical installations* (known as the Australian/New Zealand Wiring Rules).

Inspecting and testing safety switches

ES Regulation, part 6, Division 6 specifies requirements for workplace electrical installations including when and how safety switches must be inspected and tested.

If a safety switch is tested and found to be faulty, the person conducting a business or undertaking must ensure a durable tag is immediately attached to the safety switch that warns people not to use the safety switch, and the safety switch is immediately withdrawn from use.

Testing new portable safety switches

A new portable safety switch unit should be tested by pressing the 'trip test' button to ensure the safety switch is effective.

4. Working de-energised

Electrical work, whether energised or de-energised, must only be carried out by appropriately licensed or otherwise authorised person under the ES Act.

For more information about the applicable electrical licensing laws, contact the regulator.

ES Act section 55

Electrical work (whether energised or de-energised), must only be carried out by a person if the person is the holder of an appropriate electrical licence authorising the work; or the person is otherwise authorised to perform the work under the ES Act.

4.1 General principles—verification of de-energised electrical equipment

ES Regulation section 13-16 A person conducting a business or undertaking must ensure that electrical work is not carried out on electrical equipment while the equipment is energised, subject to the prescribed exceptions discussed in Chapter 6 of this Code.

A person conducting a business or undertaking carrying out electrical work must ensure that, before electrical work is carried out on electrical equipment, the equipment is tested by a competent person to determine whether or not it is energised.

The person conducting a business or undertaking must ensure that:

- each exposed part is treated as energised until it is isolated and determined not to be energised
- each high-voltage exposed part is earthed after being de-energised.

A person conducting a business or undertaking must ensure that electrical equipment that has been de-energised to allow for electrical work to be carried out cannot be inadvertently reenergised.

As a person conducting a business or undertaking (PCBU), you must ensure that electrical work is not carried out on electrical equipment while the equipment is energised, subject to the prescribed exceptions discussed in section 6.1 of this Code.

Testing whether equipment is energised

You must ensure that, before electrical work is carried out on electrical equipment, the equipment is tested by a competent person to determine whether or not it is energised.

You must ensure that:

- each exposed part is treated as energised until it is isolated and determined not to be energised
- each high voltage exposed part is earthed after being de-energised.

You must ensure that electrical equipment that has been de-energised to allow for electrical work to be carried out cannot be inadvertently re-energised.

In short, apply the principle 'TEST FOR 'DEAD' BEFORE YOU TOUCH' at all times (i.e. test the tester on a known live source, test the equipment to be worked on, and then confirm the tester is still functional by retesting the tester on a known live source).

Even if the electricity supply is believed to have been isolated, it must be assumed that all conductors and electrical components are energised until they have been proven to have been deenergised.

Testing for 'dead' must be undertaken each time before electrical work is carried out. Testing is undertaken prior to touching, taking into account all relevant factors including the nature of the conductor, nature of the isolation, nature of work, if there has been a change or if the area has been left idle (unattended) for a period.

The testing method, including the tester used, must be safe and effective. The electrical worker carrying out the testing must understand testing procedures and be competent in the use of the tester.

Panel voltmeters should not be used as the only method of determining whether an electrical part is de-energised.

If voltage testers are used, they should be tested for correct operation immediately before use and again after use to confirm that the instrument is still working. This check should be considered to be part of the 'TEST FOR 'DEAD' BEFORE YOU TOUCH' safe work principle.

If there are any exposed conductors in the immediate work area they should be separated by design or segregated and protected with insulated barricades, insulated shrouding or insulated material to prevent against inadvertent or direct contact.

For more information about testing instruments see section 8.4 of this Code.

4.2 Work on cables (including cutting cables)

Where work is to be carried out on a cable, the cable should be de-energised and the isolation point secured by tagging and locking out.

Cables must be treated as energised and the procedures for working on energised electrical equipment must be followed, including testing by a competent person to determine whether or not they are energised (see <u>section 4.1</u> above).

If the cable's connections are exposed, the connections and attached live parts should be proved to be de-energised and identified before work starts.

Cutting cables presents particular risks. Both ends of the cable should be checked for isolation prior to cutting. Schematic diagrams or 'as built' diagrams should be checked carefully to establish secondary or metering circuits in multi-cored cables prior to cutting.

Additional precautions should be taken to ensure insulated or covered cables are de-energised, whether the cables are low voltage, high voltage or control cables. For example, the action of cutting a multi-core control cable is likely to create a risk if secondary current from a current transformer is present. This risk may not be initially apparent; that is, the cable cutters may not be damaged when the cable is cut. A high voltage may develop across the open-circuited secondary winding causing an electric shock, arcing or a fault at a later stage.

Depending on the situation, alternative precautions may include:

- using a cable spiking or stabbing device that is fit for purpose
- a combination of proving it is de-energised and physically tracing the cable.

5. Isolation, locking off and access

To ensure electrical equipment or circuits remain de-energised while working, the electrical equipment or circuits should be effectively isolated from all relevant sources of electricity supply. This may be done using opening switches, removing fuses or links, opening circuit breakers or removing circuit connections.

The standard steps for isolation are:

Consultation

Consult with the person with management or control of the workplace (e.g. in relation to the timing of the work) and notify any other affected persons as appropriate.

Isolation

Identify the circuit(s) requiring isolation.

Disconnect active conductors from the relevant source(s), noting there may be multiple sources and stand-by systems, generators or photovoltaic systems as well as auxiliary supplies from other boards.

If a removable or rack out circuit breaker or combined fuse switch is used it should, if reasonably practicable, be racked out or removed and then locked open and danger tagged.

Securing the isolation

Lock the isolating switch(es) where practicable or remove and tie back relevant conductors to protect the person(s) carrying out the electrical work.

Tagging

Tag the switching points where possible to provide general information to people at the workplace.

Testing

Test to confirm the relevant circuits and any other relevant conductors in the work area have been de-energised.

Re-testing as necessary

For example, if the person carrying out the work temporarily leaves the immediate area, tests must be carried out on their return to ensure that the electrical equipment being worked on is still not energised, to safeguard against inadvertent reconnection by another person.

For example, to see if a wire has changed its status when cut, which can occur because it is lifted from earth.

The effectiveness of isolation procedures relies on:

- isolation points being readily available, accessible and being suitable for the type of isolation (switching) being conducted
- the necessary hardware
- having isolation procedures documented and accessible to electrical workers in the workplace
- the provision of instruction, information and training of electrical workers involved with the electrical equipment
- appropriate supervision to ensure safe work procedures, including the isolation procedures, are followed.

Safe isolation procedures, including the use of locks and tags as discussed below, should be developed in consultation with relevant workers.

5.1 Securing the isolation

ES Regulation section 16 A person conducting a business or undertaking must ensure that electrical equipment that has been de-energised to allow electrical work to be carried out on it is not inadvertently re-energised while the work is being carried out.

As a person conducting a business or undertaking (PCBU), you must ensure that each exposed part is treated as energised until it is isolated and determined not to be energised, and each high-voltage exposed part is earthed after being de-energised.

You must also ensure that electrical equipment that has been de-energised to allow electrical work to be carried out on it is not inadvertently re-energised while the work is being carried out.

For work on electrical equipment or circuits, ensure:

- that the correct point of isolation is identified
- an appropriate means of isolation is used
- the supply cannot be inadvertently re-energised while the work is carried out.

It is fundamental that the point of isolation should be under the control of the person who is carrying out the work on the isolated conductors.

Tagging systems should also be used at the point(s) of isolation, where possible, to provide general information.

The isolation should be secured by locking off and tagging the electrical equipment as outlined below

Instruction, information, training and supervision

You must ensure instruction, information, training and supervision are provided, so far as is reasonably practicable, to ensure that electrical equipment that has been de-energised to allow electrical work to be carried out is not inadvertently re-energised. This includes appropriate instruction, information and training on isolation procedures.

Locking off

Isolation points should be fitted with control mechanisms that prevent the electrical equipment from being inadvertently re-energised. The control mechanism should require a deliberate action to engage or disengage the device. It should be able to withstand conditions that could lead to the isolation failing (e.g. vibration). This may include switches with a built-in lock, and lock-outs for switches, circuit breakers, fuses and safety lock-out jaws (sometimes called 'hasps').

All circuit breakers, switches and combined fuse switch units should be locked off to secure the isolation where possible. See Figures 5 and 6 below for examples of locking-off methods incorporating danger tags.

Alternative controls may include an additional component (e.g. a clip, screw, bolt or pin) that can be inserted to prevent a switch from being operated. These types of controls should be used in conjunction with additional control measures, such as danger tags and permit systems.

If more than one person is working on the same de-energised electrical installation, individuals should ensure their own personal lock is applied to the isolation point, otherwise the principles of tagging apply (see below).

No-one should operate an isolator or knowingly use equipment where the isolator has a control mechanism attached.

In situations where isolation points are accessible by other persons at the workplace, you should ensure, so far as is reasonably practicable, that the isolation method or system is not able to be inadvertently or easily compromised.



Figure 5 Locking off methods incorporating danger tags—danger tagged locking-off hasp

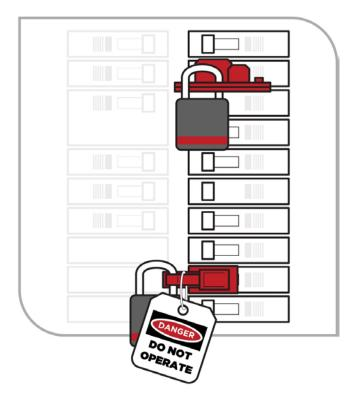


Figure 6 Locking off methods incorporating danger tags—danger tagged circuit breaker locking-off devices

Tagging systems

Danger tags

Isolation involves using suitable warning or safety signs as well as locks or other controls to secure the isolation.

Where possible, a tag should be attached to normal locks (as shown in Figure 5) at all points of isolation used to de-energise electrical equipment from its electricity supply.

A tag does not, by itself, perform the isolation function.

Danger tags are not required when using dedicated personal isolation locks.

Danger tags (see Figure 7) are used for the duration of the electrical work to warn persons at the workplace that:

- the electrical equipment is isolated or out of service
- the electricity supply must not be switched back on or reconnected
- reconnecting electricity may endanger the life of the electrical worker(s) working on the equipment.

The danger tag should:

- be durable and securely fixed to the isolator
- clearly state the warning, including any warning about specific hazards relating to the isolation (e.g. multiple points of supply)
- be dated and signed by the worker or workers involved in carrying out the work or, where appropriate, by the supervisor in charge of the workers
- be attached in a prominent position on each isolation point (i.e. the point or one of many points used to isolate electrical parts) or device
- only be removed by the signatories to the tag. If unavailable and unable to return, measures
 must be put in place to manage risks associated with removing the lock or tag (e.g. thorough
 investigation to ensure all workers and others at the workplace are safe).

If the work is incomplete, for example at a change of shift, the last person removes their danger tag or lock and replaces it with a warning tag, for example out-of-service or caution tag.

When work is resumed, the person in charge of the work removes the warning (out-of-service or caution) tag and each person then applies their danger tag and/or lock.

When work is finally completed, each person removes their danger tag and/or lock.

Where a formal permit system is used, all reasonable steps should be taken to ensure that the designated sign-on and tagging procedures are followed.

Tagging systems - Out-of-service tags

Out-of-service or caution tags (see Figure 8) are used to identify electrical equipment that is not safe to use or fit for purpose. The out-of-service or caution tag should:

- be durable and securely attached
- clearly state the nature of the defect or reason why the electrical equipment is unsafe
- be attached on a prominent position on each isolation point
- only be removed by a competent person after fixing or rectifying the defect and making the electrical equipment safe, or replacing with a danger tag in preparation to work on the equipment.



Figure 7: Example of a danger tag



Figure 8: Example of an out-of-service tag

Testing

Testing of electrical equipment must be carried out to confirm:

- the relevant circuits have been de-energised
- the status of any other relevant conductors in the work area.

Bonding conductors

For guidance on bonding conductors if electrical equipment is isolated at a remote location or there is a risk of induced voltage being present, see AS/NZS 4836: Safe working on or near low-voltage electrical installations and equipment.

5.2 Altering isolation for testing, fault finding and reenergising

It may be necessary to change an isolation point to allow for testing or fault finding on energised parts. For example, testing may be required before returning electrical equipment to service and commissioning new electrical equipment.

Any testing or fault finding on energised parts must be carried out in accordance with requirements for energised electrical work, which are discussed in section 6 of this Code.

If electricity supply is to be restored to part of the circuit then safe procedures for restoring electricity supply should be followed, as described in the next section.

5.3 Restoring power

You should ensure, so far as is reasonably practicable, that restoring electricity supply following isolation does not pose risks to health and safety at the workplace. For example:

- appropriately terminate all conductors
- carry out appropriate testing on any new, altered or repaired electrical equipment, for example, tests for insulation resistance, earth continuity, polarity, correct connection and function testing
- remove safeguards, including temporary bonds and short-circuiting devices
- notify all workers working on the electrical equipment and other affected workers at the workplace that electricity is to be restored
- take precautions as appropriate to ensure that other electrical equipment is not inadvertently energised
- follow procedures for removing any locks or other control mechanisms, tags, notices and safety signs
- carry out a visual inspection to ensure that all tools, surplus material and waste have been removed from the workplace.

When electricity is restored, tests should be carried out to confirm that polarity is correct, actives are switched and, where applicable, phase sequences are correct before electrical equipment is used. For further information refer to AS/NZS 3017: *Electrical installations – Verification guidelines*.

5.4 Leaving unfinished work

If work is left unfinished, you must ensure that the workplace is left in a safe state, so far as is reasonably practicable. For example:

- terminate any exposed conductors
- physically secure any exposed conductors or surrounding metal work
- tag and tape off the electrical equipment and the workplace area
- inform affected persons at the workplace the work is not complete and advise of potential hazards
- take any necessary precautions to ensure that electrical equipment cannot become inadvertently re-energised
- ensure that the status of switchboards and electrical equipment are clearly and correctly labelled
- hand over adequate information to workers taking up the unfinished work to allow them to continue the work safely.

6. Energised electrical work

6.1 Prohibition on energised electrical work

ES Regulation section 14

A person conducting a business or undertaking carrying out electrical work must ensure the work is not carried out on energised electrical equipment unless:

- it is necessary in the interests of health and safety that the electrical work is carried out while the equipment is energised (e.g. it may be necessary for life-saving equipment to remain energised and operating while electrical work is carried out on the equipment)
- it is necessary that the electrical equipment to be worked on is energised in order for the work to be carried out properly
- it is necessary for the purposes of testing to ensure the equipment is de-energised as required by ES Regulation section 15 to determine whether electrical equipment is energised
- there is no reasonable alternative means of carrying out the work.

Energised electrical work is electrical work carried out in circumstances where the part of electrical equipment being worked on is connected to electricity or 'energised'.

Energised electrical work is generally prohibited unless one or more of the exceptions under the ES Regulation (as outlined below) applies and the work is carried out in accordance with the ES Regulation.

As a person conducting a business or undertaking (PCBU), you must ensure that electrical work is not carried out on energised electrical equipment unless:

- it is necessary in the interests of health and safety that the electrical work is carried out while the equipment is energised (e.g. it may be necessary for life-saving equipment to remain energised and operating while electrical work is carried out on the equipment)
- it is necessary that the electrical equipment to be worked on is energised in order for the work to be carried out properly
- it is necessary for the purposes of testing required under section 15 to determine whether electrical equipment is energised
- there is no reasonable alternative means of carrying out the work.

These requirements in relation to energised electrical work do not apply to work carried out by or on behalf of electricity supply authorities on the electrical equipment, including electric line-associated equipment, controlled or operated by the authority to transform, transmit or supply electricity. These authorities may be covered by separate electrical safety requirements.

Electrical work must not be carried out on electrical equipment while energised for the reason of it being merely more convenient for the electrical equipment to stay energised while the work is being carried out.

Energised electrical work must not be carried out unless the safety risk to those persons directly affected by a supply interruption is higher than the risk to the licensed or registered electrical workers proposed to carry out the energised electrical work. Only in extremely rare circumstances would it be possible to justify that it is not practicable to have a short break in supply. Most electrical installations suffer no harm through unplanned interruptions of this kind to the network supply. In some cases a short break may allow for the insertion (and removal) of insulated barriers.

A PCBU requiring electrical work to be carried out may provide to the person they are seeking to do the work operational reasons appearing to justify energised electrical work. Requiring electrical work to be carried out while the equipment is energised when it could be avoided places an onerous responsibility on the business or undertaking carrying out the work to minimise the risks. If an incident occurs as a result of carrying out energised electrical work, the business or undertaking carrying out the work is at risk of being found not to have provided a safe workplace. This could contravene the primary duty of care under the ES Act.

6.2 Planning and preparation

ES Regulation section 19

- If electrical work is to be carried out on energised electrical equipment a person conducting a business or undertaking must ensure before the work commences that:
- a risk assessment is conducted by a competent person in relation to the proposed work and recorded
- the area where the electrical work is to be carried out is clear of obstructions so as to allow for easy access and exit
- point at which the electrical equipment can be disconnected or isolated from its electricity supply is:
 - o clearly marked or labelled
 - cleared of obstructions so as to allow for easy access and exit by the worker who is to carry out the electrical work or any other competent person
 - o capable of being operated quickly
- the person authorises the electrical work after consulting with the person with management or control of the workplace.

Requirements relating to the point of supply under the third dot point above do not apply if the work is to be carried out on the supply side of the main switch on the main switchboard for the equipment and the point at which the equipment can be disconnected from its electricity supply is not reasonably accessible from the work location.

Risk assessments

See <u>section 2.2</u> of this Code for information on assessing the risks.

In addition to the considerations listed in section 2.2, the assessment should be designed to check compliance with the legislative requirements described above.

For energised electrical work, any significant findings should be recorded, reviewed from time to time and revised if necessary. See <u>section 2.4</u> of this Code for a description of triggers for review.

Consultation between duty holders

When electrical work is being carried out at a workplace all PCBUs at the workplace—not just those carrying out the electrical work—have a duty to manage electrical risks.

Electrical work will often be carried out at a place that is not under the management or control of the PCBU carrying out the electrical work. For example, the place where work is carried out may be under the management or control of:

- if the place is a permanent workplace—the PCBU from that workplace
- if the place is a public place—the relevant local or state authority.

These persons will also have duties in relation to the health and safety of the electrical worker(s) and other persons at the place where the electrical work is being carried out.

If duty holders have a duty in relation to the same matter under the WHS Act, all duty holders must, so far as is reasonably practicable, consult, cooperate and coordinate activities with each other in relation to this matter.

In addition to the general duty to consult, the PCBU carrying out the electrical work must ensure the electrical work is only authorised (among other things) after consulting with the person with management or control of the workplace.

Consultation should ensure that all relevant persons are aware of any scheduled electrical work to be carried out and also of any relevant risks to health and safety arising from that work.

Arrangements should also be put in place to ensure, so far as is reasonably practicable, that all persons at the workplace receive suitable and adequate information and instruction (e.g. about the need to comply with warning or safety signs and to stay out of any 'no go' zones).

Residential premises

Occupiers of residential premises must take reasonable care that their acts or omissions do not adversely affect the health or safety of other persons while work is being performed at the premises. This includes electrical workers at their premises.

6.3 Carrying out energised electrical work

ES Regulation section 22

A person conducting a business or undertaking must ensure that electrical work carried out on energised electrical equipment is carried out:

- by a competent person who has tools, testing equipment and PPE that are suitable for the work, have been properly tested and are maintained in good working order
- in accordance with a safe work method statement prepared for the work
- subject to the exception explained below—with a safety observer present who is competent:
 - o to implement the control measures in an emergency
 - o to rescue the worker who is carrying out the work if necessary
 - has been assessed in the previous 12 months as competent to rescue and resuscitate a person.

A safety observer is not required if the work consists only of testing and the risk assessment shows there is no serious risk associated with the proposed work.

The person must ensure, so far as is reasonably practicable, that the person who carries out the electrical work uses the tools, testing equipment and PPE properly.

You must ensure that electrical work on energised electrical equipment is carried out:

- by a competent person who has tools, testing equipment and PPE that are suitable for the work, have been properly tested and are maintained in good working order
- in accordance with a safe work method statement prepared for the work (see the following section)
- subject to the exception explained below—with a safety observer present who is competent:
 - to implement control measures in an emergency
 - o to rescue and resuscitate the worker who is carrying out the work if necessary
 - has been assessed in the previous 12 months as competent to rescue and resuscitate a person.

A safety observer is not required if the work consists only of testing and the risk assessment shows there is no serious risk associated with the proposed work.

You must ensure, so far as is reasonably practicable, that the person who carries out the electrical work uses the tools, testing equipment and PPE properly.

Additionally, you:

- must provide workers carrying out the electrical work with suitable and adequate information, instruction and training, for example in:
 - o planning and preparation requirements for the carrying out of energised electrical work
 - o safe work procedures, particularly those documented in safe work method statements
 - o proper use of the relevant tools, testing equipment and PPE.
- must ensure the person with management or control of the workplace is consulted before the electrical work is authorised
- should ensure energised conductors are insulated where necessary to prevent inadvertent contact or flashovers
- should ensure unauthorised persons are prevented from entering the work area, for example through the use of barriers and signage.

Many of these requirements and recommendations require consultation, cooperation and coordination between multiple duty holders at the workplace.

Safe work method statements

ES Regulation section 22

A person conducting a business or undertaking must ensure that electrical work on energised electrical equipment is carried out in accordance with a safe work method statement.

You must ensure that electrical work on energised electrical equipment is carried out in accordance with a safe work method statement (SWMS).

SWMS document a process for identifying and controlling health and safety hazards and risks. They may also incorporate a risk assessment.

SWMS are also required in relation to prescribed 'high risk construction work' which includes construction work carried out on or near energised electrical installations or services.

SWMS should be developed in consultation with relevant workers.

SWMS must:

- identify the electrical work
- specify the hazards associated with that electrical work and risks to health and safety associated with those hazards
- describe the measures to be implemented to control the risks
- describe how the control measures are to be implemented, monitored and reviewed
- may include the risk assessment prepared for the relevant work.

SWMS must be written in a way that is readily understandable by the workers who are to use them.

A copy must be readily accessible to any worker who is to carry out the electrical work covered by the statement.

You must ensure that SWMS are reviewed and, as necessary, revised if relevant control measures are revised under the WHS Regulation. They must, for example, be revised if a decision is made to change relevant safe work procedures at the workplace.

<u>Appendix D—Preventative actions checklist</u> may help you to identify hazards associated with electrical work and assist you to develop safe work methods.

Record keeping requirements

ES Regulation section 23

A person conducting a business or undertaking carrying out energised electrical work must keep:

- a copy of the risk assessment until at least 28 days after the work to which it relates is completed
- a copy of the safe work method statement until the work to which it relates is completed.

A person conducting a business or undertaking carrying out energised electrical work must keep:

- a copy of the risk assessment until at least 28 days after the work to which it relates is completed
- a copy of the safe work method statement until the work to which it relates is completed.

If a 'serious electrical incident' or 'dangerous electrical event' as defined under sections 11 and 12 of the ES Act occurs in connection with the work to which the assessment or statement relates, the person must keep the assessment or statement (as the case requires) for at least two years after the incident occurs.

Safety observers

ES Regulation section 22

How the work is to be carried out

A competent safety observer must be present when work is carried out on energised electrical equipment, unless the work consists only of testing and a risk assessment shows that there is no serious risk associated with the proposed work.

The role of the safety observer should be clearly communicated and understood. The safety observer must:

- be competent to implement the control measures in an emergency
- be competent to rescue and resuscitate the worker who is carrying out the work if necessary
- must have been assessed in the previous 1 year as competent to rescue and resuscitate a person.

The safety observer should:

- not carry out any other work or function that compromises their role (e.g. they should not be required to observe more than one task at a time)
- not be situated in the work basket of the elevating work platform from which the electrical work is being carried out
- be able to communicate quickly and effectively with the electrical worker(s) carrying out the work, specialist equipment may be necessary if there is a barrier to communication
- not have any known temporary or permanent disabilities that would adversely affect their role and performance.

Hazards indirectly caused by electricity—conductive materials

Persons can be exposed to electrical risks, including risks of electric shock, arcing and explosion, without directly contacting exposed energised parts of electrical equipment. Other conductive materials can provide current paths for the electric shock, fault current or both.

All materials should be regarded as conductive unless proved otherwise. Gases and liquids should be regarded as conductive. Particular care should be taken when exposed energised parts are near earthed situations.

The electric shock path to earth can be via conductive materials such as concrete, timber with a high moisture content, or water. For example, ladders that are damp or dirty may become conductive and create a potential hazard.

When working near exposed energised parts or working energised, use tools and equipment that are non-conductive or insulated. This applies, for example, to:

- torches
- telescopic devices
- rulers and tape measures
- insulated hand tools (e.g. screwdrivers, pliers, cable cutters, spanners and crimpers)
- electrical or hydraulic powered tools.

Metallic personal items including watches and watchbands should not be worn by workers carrying out work near exposed energised parts. Metal objects worn on or close to the body increase the risk of electric shock. Electrical burns can be more serious because these objects retain heat and provide contact points for current to flow.

Other examples of metallic personal items include jewellery, body piercings and metal spectacle frames.

Tools and equipment

All workers should be competent in the safe use of their tools and equipment, including PPE. For more information about maintaining and inspecting tools and equipment, including testing and fault-finding instruments, see section 8 of this Code.

Work position

You must ensure that, while electrical work is being carried out on energised electrical equipment, all persons are prevented from inadvertently making contact with an exposed energised component of the equipment. Electrical work should be carried out from a position that minimises the risk of inadvertent contact with exposed energised parts and also the risk of an electric shock path being created.

For example, safe work method statements should require, so far as is reasonably practicable, that electrical workers position themselves so that:

- an involuntary action like sneezing would not cause them to touch exposed energised parts
- no electric shock path can be created due to working in an awkward position, for example, testing components towards the rear of a washing machine via the front panel
- no electric shock path can be created when carrying out phase sequencing or rotation testing on overhead mains or at an underground pillar.

Safety barriers and signs

Barriers and signs may be designed, erected or installed to:

- protect electrical workers from inadvertently contacting energised exposed parts
- ensure that access to and egress from the work location of live work allows for clear, unobstructed passage
- warn others and direct people away from dangerous work areas.

Different kinds of safety barriers may be required for different purposes. For example:

- to protect electrical workers from inadvertently contacting energised exposed parts, a physical safety barrier should consist of a non-conductive material such as wood or plastic or, alternatively, correctly earthed steel. It should be strong enough to withstand the impact of falling objects or loose material
- to exclude persons generally from a work area where there is a risk of energised exposed parts, secure housings, enclosures, doors and rooms may provide appropriate safety barriers.

A risk assessment should be carried out by a competent person to advise on whether a barrier is appropriate to address the relevant risks, including whether it is of appropriate design and correct materials.

You must ensure, so far as is reasonably practicable, that the barrier is erected safely. This may require switching off or isolating the electricity supply while the barrier is installed.

A barrier may be temporary or permanent and, if applicable, should clearly designate the safe work area by defining the approach path to the relevant piece of equipment.

Emergency planning

You must ensure that an emergency plan for the workplace is prepared, maintained so that it remains effective, and implemented in the event of an emergency.

For the purpose of preparing and maintaining the plan, you must consider all relevant matters, including:

- the nature of the work being carried out at the workplace
- the nature of the hazards at the workplace
- the size and location of the workplace
- the number and composition of the workers
- other persons at the workplace.

Quick action after an electrical incident that has caused injury can save a life or significantly reduce the severity of the injury. Any person who is involved in an electrical incident involving an electric shock should receive medical attention.

Even if an electrical incident does not appear to have caused injury at the time, there may be delayed effects.

A well prepared emergency response will assist in managing the severity of the injury where an incident has occurred, while also taking into account the health and safety of those required to respond to the incident. For example, in an exposed energised high voltage situation, the plan may include isolating the electricity supply and proving it is de-energised before carrying out a rescue.

Special consideration should also be given in relation to other higher risk workplaces including confined spaces, working at heights, use of elevating work platforms, workplaces with hazardous atmospheres which present a risk to health or safety from fire or explosion, and trenches, shafts and tunnels.

A 'serious electrical incident' or 'dangerous electrical event' as defined under sections 11 and 12 of the ES Act must be notified to the regulator.

6.4 Particular energised electrical work—testing and fault finding

De-energised testing methods should be used before energized testing methods

Fault finding should first be attempted in a de-energised environment using de-energised testing methods. If unsuccessful, energised testing methods may be used subject to meeting the requirements of the ES Regulation for working energised.

Planning and preparation

Before starting any testing or fault finding in an energised environment:

- · identify exposed conductive parts that could become energised while using test instruments
- install temporary or fixed barriers to prevent electrical workers from inadvertently contacting exposed conductive parts
- carry out checks to ensure that the test instruments to be used are appropriate and functioning correctly
- ensure that only authorised persons may enter the immediate area where the work is to be carried out.

When testing or fault finding in an energised environment:

- use only appropriate insulated and rated tools, test instruments and test probes
- use only appropriately rated PPE
- use a safety observer, if required by the risk assessment conducted for the work
- carry out a regular review of the work situation to ensure that no new hazards are created during the process.

When testing or fault finding is completed, restore circuits and equipment to a safe condition. For example, disconnected conductors should be reconnected and left in a safe state with covers replaced and accessories and equipment properly secured.

Coordination procedures, such as procedures for switching circuits or equipment on and off during the fault-finding or testing process, should be implemented and maintained at all times.

7. Working near energised electrical parts

Electrical work on any installation, equipment, machinery, plant or appliance may pose a risk of direct or indirect contact with nearby exposed energised electrical parts (e.g. installing or testing circuits on a switchboard adjacent to exposed live electrical parts).

In some circumstances the risks associated with undertaking electrical work near exposed live parts can be equivalent to those associated with live electrical work. Risks to be considered, but not limited to, are those arising from:

- energised parts
- exposed high temperature parts
- moisture entering the electrical equipment.

The How to manage work health and safety risks Code of Practice provides further assistance in identifying and assessing risks, and developing control measures for developing safe work practices.

7.1 Planning and preparation

If there is a safety risk associated with working near energised electrical parts a written risk assessment should be made to help determine the risk level and decide on appropriate control measures.

Risks include:

- electric shock if exposed energised parts are touched
- explosion (e.g. if a metal tool is dropped onto busbars causing a short circuit)
- exposed high-temperature parts causing burns to bare skin
- electrical fires induced (e.g. when moisture or dust enter electrical equipment).

The following factors may be taken into account in assessing risks:

- type of work carried out and tools or equipment used
- proximity of the work to energised parts
- the types of tools and equipment used in the work (e.g. the conductive properties of tools)
- environmental conditions such as confined spaces, wet surfaces or unfavourable weather
- assessing the need to repair equipment while it remains energised (e.g. cleaning a low voltage switch room)
- work that may impose additional risks (e.g. welding or grinding that could damage adjacent electrical lines or equipment).

7.2 Carrying out work near energised electrical parts

Hierarchy of control measures

You must work through the hierarchy of controls to choose the control that most effectively eliminates or minimises the risk of working near energised electrical parts, so far as is reasonably practicable. See section 2.3 for information on the hierarchy of control measures.

Some examples of control measures for working near energised electrical parts are below.

Elimination

To eliminate the hazard, before starting work electrically isolate the nearby electrical equipment or installation. When disconnecting the equipment or installation from supply, apply a method to ensure it is not reconnected while the work is carried out (e.g. place the plug in a lockable enclosure).

If equipment is connected to supply by fixed wiring, use other suitable means of isolation as discussed in Chapter 5 of this Code. Clearly document the isolation process so that everyone involved knows exactly what to do.

Redesign equipment or work processes so there are no energised parts near the work area.

Substitution, isolation and engineering controls

- Replace a hazardous process or material with one that is less hazardous for example replace
 instead of repairing a faulty part. This could mean shorter downtime and not having to work
 live, thereby lessening or eliminating the risk of exposure.
- Erect a physical barrier made of a non-conductive material such as wood or plastic or, alternatively, correctly earthed metal. Before any barriers are erected, a risk assessment must be carried out by a competent person to ensure the appropriate design and correct materials are used. The barrier must be erected safely. This may require isolating the electricity supply while the barrier is installed. The barrier must be strong enough to withstand any impact from falling objects or loose materials.
- Install residual current devices (safety switches) to prevent electric shock.

Administrative controls

- Provide suitable and adequate training.
- Establish exclusion zones.
- Use permits and warning signs.

Personal protective equipment (PPE)

 PPE (e.g. protective eyewear, insulated gloves, hard hats, aprons and breathing protection) should be rated for the work to be done. If working on or near energised equipment, the PPE must be able to protect the user from the maximum expected energy available at the work site.

Implementing control measures

In implementing control measures, you may develop a SWMS that:

- · specifies the determined control measures
- sets out the steps that need to be taken to implement the control measures
- identifies and allocates the resources necessary to implement the control measures (i.e. time and expenses)
- allocates responsibilities and accountabilities (e.g. who does what and when)
- sets a date for reviewing the control measures.

Reviewing control measures

See section 2.4 of this Code.

8. Tools and equipment

8.1 Maintenance and inspection

Tools, instruments and equipment that are poorly maintained, inappropriately used or not fit for purpose can cause injuries. Examples of these include:

- inadequately insulated tools and test instruments
- incorrectly rated instruments.

Unrestrained tools may fall into energised switchboards and compromise the integrity and safety of the equipment. The use of lanyards around wrists, tool holders, and restraints such as tool pouches and baskets may be used to address these risks.

The tools, instruments and equipment used by electrical workers often have special design characteristics (e.g. many are insulated). All insulated tools and equipment should be suitable for the work and be maintained in good working order, including regular maintenance, inspection and testing. Inadequate maintenance may lead to serious electrical risks, for example an insulating medium might conceal a mechanical defect that could cause an open circuit in a testing device.

Where any doubt exists about the adequacy of the insulation of tools and equipment they should not be used.

Maintenance and inspection should be carried out according to the manufacturer's instructions.

8.2 Ladders, scaffolds and similar equipment

Consider eliminating the use of metallic, wire reinforced or otherwise conductive ladders. These types of ladders should be avoided for any kind of electrical work and should not be used in close proximity to equipment where an electrical hazard may result from their use.

Metallic or wire reinforced ladders and scaffolds are conductive and may create an electric shock path, for example:

- a ladder slipping while work is being carried out on it, causing the worker on the ladder to touch exposed energised parts (e.g. grabbing a mains box)
- a gust of wind blowing an extension ladder into nearby overhead powerlines
- in switchrooms and switchyards—conductive devices such as aluminium ladders and scaffolds creating electric shock paths and current paths to earth, for example a metal wire reinforced ladder causing a fault to ground if the ladder touches a live 33 kV busbar
- in cases where lines are carrying large currents, conductive scaffolds may become subject to induction.

Also consider the electrical risks posed when using ladders, scaffolds and similar equipment, including that:

- workers are more likely to touch open wiring such as overhead lines
- portable scaffolds may damage insulation when moved if the scaffold strikes conductors or leads.

Other effective control measures may include:

- identify if there are exposed energised parts nearby and consider control measures such as de-energising, fitting covers, using a safety observer, or a combination of these employ safe work practices, including:
 - in switchyards and switch rooms if long devices need moving, use two or more people to carry the device in a position below shoulder height
 - o in windy conditions use two people to handle extension ladders
 - o use head ropes or footropes or both to restrain ladders
 - if practicable use a platform-style step ladder.
- if conductive scaffolding is used within high voltage enclosures or in situations where there is induction, bond the structure to the earthing system. Depending on the construction of the scaffold, a number of sections may need to be bonded to ensure an equipotential state.

8.3 Insulating barriers and insulating mats

Insulating covers and mats used for electrical safety purposes should comply with AS/NZS IEC 61111: Live Working- Electrical Insulating Mats.

Insulated barriers should be of suitable material to effectively separate electrical workers from adjacent energised equipment.

Insulated covers and mats should be visually inspected for possible defects before each use.

8.4 Test instruments

ES Regulation section 22

How the work is to be carried out

As a person conducting a business or undertaking (PCBU), you must ensure that the person carrying out energised electrical work has tools, testing equipment and PPE that are suitable for work, that have been properly tested and that are maintained in good working order.

Workers carrying out electrical testing must be appropriately trained and competent in test procedures and in the use of testing instruments and equipment. This includes:

- being able to use the device safely and in the manner for which it was intended
- being able to determine, by inspection, that the device is safe for use, for example, the device is not damaged and is fit for purpose
- understanding the limitations of the equipment, for example, when testing to prove an alternating current circuit is de-energised—whether the device indicates the presence of hazardous levels of direct current
- being aware of the electrical safety implications for others when the device is being used, for example, whether the device causes the electric potential of the earthing system to rise to a hazardous level
- knowing what to do to ensure electrical safety when an inconclusive or incorrect result is obtained.

Checks carried out on test instruments

Test instruments that are to be used or connected to electrical equipment should meet the following conditions:

- be suitable for the work in terms of their function, operating range and accuracy
- be in good condition and working order, clean and have no cracked or broken insulation.
 Particular care must be taken regarding the condition of the insulation on leads, probes and clips of test equipment
- pose no danger of electrocution to workers or damage to the electrical equipment during testing
- have suitably insulated leads and connection probes that enable connection or contact with energised parts to be made with minimal risk to the electrical worker

 provide suitable protection against hazards arising from over-voltages that may arise from or during the testing or measurement process.

AS 61010.1: Safety requirements for electrical equipment for measurement, control and laboratory use – General requirements provides a classification for instruments on the basis of their immunity to over-voltage, which may be experienced in different parts of electrical equipment. Instruments should be rated as Category III or IV to enable their use on all parts of the equipment.

Test probes and other equipment should be designed and selected so that they cannot inadvertently short circuit between live conductors or live conductors and earth. The terminals of test equipment should be shrouded and all other test sockets on measuring instruments should be designed to prevent inadvertent contact with any live test socket or conductor when equipment is in use. Where appropriate, test leads and testing devices need to be provided with suitable fuse protection. Testing equipment, where used in hazardous flammable areas, should be designed and clearly marked as being suitable for use in these conditions.

Testing equipment used for detecting an energised source should be checked to prove that it is functioning correctly immediately before and after the test has taken place. The standard test regime is to test a known source of energy, test the de-energised circuit for zero volts, and then test the known source again.

Proximity voltage testers

To confirm a positive indication and to establish the circuit voltage, the use of an alternative test instrument that incorporates a visual display should be used before starting electrical work on the equipment.

Testers for detecting an electric field surrounding an energised conductor may not be suitable for testing cables that are surrounded by a metallic screen, enclosed in a metallic pipe or duct, carrying direct current, and some other circumstances.

Proximity voltage testers are not reliable in proving that equipment is de-energised and should only be treated as an indicator. To confirm that the instrument is working correctly, a proximity voltage tester should be tested for correct operation immediately before use and again immediately after use, particularly if the test result indicates zero voltage.

8.5 Personal protective equipment

Personal Protective Equipment (PPE) for electrical work, including testing and fault finding, must be suitable for the work; properly tested and maintained in good working order. The PPE must be able to withstand the energy at the point of work when working energised.

A PCBU who directs the carrying out of work must provide the workers with information, training and instruction on the proper use and wearing of the PPE.

Depending on the type of work and the risks involved, the following PPE should be considered.

Face Protection

Use of a suitably arc rated full face shield may be appropriate when working where there is potential for high current and arcing.

Eye Protection

Metal spectacle frames should not be worn.

Gloves

Use gloves insulated to the highest potential voltage expected for the work being undertaken. Leather work gloves may be considered for de-energised electrical work.

Clothing

Use non-synthetic, flame resistant clothing of non-fusible material. Clothing made from conductive material or containing metal threads should not be worn.

Footwear

Use non-conductive footwear (e.g. steel toe cap boots or shoes manufactured to a suitable standard).

Safety belt/harness

Safety belts and harnesses should be checked and inspected each time before use with particular attention being paid to buckles, rings, hooks, clips and webbing.

9. High voltage electrical work

Requirements for electrical work on high voltage equipment after switching, isolation, short circuiting and earthing are specialised requirements. Only competent electrical workers who have received appropriate training in high voltage electrical work are permitted to work on high voltage electrical equipment.

For more information you should seek further advice about working on or near high voltage electrical installations from a specialist electrical contractor or the local electricity entity.

9.1 Additional risks associated with high voltage

The electrical risks and consequences of an electrical incident involving high voltage may be significantly higher than with low voltage. Under fault conditions, the higher voltages (potentials) and fault current levels release massive quantities of energy.

9.2 Planning for high voltage installation work

A person conducting a business or undertaking (PCBU) that has a high voltage electrical installation should prepare an installation safety management plan for their workplace. The plan should address the risks associated with the operation and maintenance of the high voltage installation. This may include:

- a single line diagram for the installation, showing all switches and circuit breakers and their identifying labels or numbers
- site-specific operating rules covering all aspects of operating the high voltage installation, including procedures for arranging isolation of the installation from the local electricity network
- procedures for identifying hazardous areas including any confined spaces associated with the installation
- competency requirements for persons who may be permitted to operate or work on the high voltage installation, including appropriate requirements for re-training, re-testing and reaccreditation
- induction procedures for new contractors
- regular inspection and maintenance programs to ensure the installation remains serviceable and safe
- procedures for ensuring there is no extension or alteration of the installation without permission from the local electricity supply authority
- procedures for the safe handling of insulating oils and other substances that may be required for maintenance or repair
- procedures including warning signs for ensuring that no parts of the high voltage installation (e.g. underground cables and high voltage overhead powerlines) are damaged by heavy vehicles or other mobile plant, for example mobile cranes.

Appendix A—Glossary

Term

Description

Competent person

In relation to a task, means:

- A person who has acquired, through training, qualifications, experience or a combination of these, the knowledge and skills to carry out the task.
- Note: electrical work may only be performed by a person if the person:
 - a) is the holder of an appropriate electrical licence authorising the work
 - b) is otherwise authorised to perform the work under the ES Act.

Duty holder

Any person who owes a work health and safety duty under the WHS Act including a person conducting a business or undertaking, a designer, manufacturer, importer, supplier, installer of products or plant used at work (upstream duty holder), officer or a worker.

De-energised

Separated from all sources of supply but not necessarily isolated, earthed, discharged or out of commission.

Electrical equipment

Any apparatus, appliance, cable, conductor, fitting, insulator, material, meter or wire that:

- is used for controlling, generating, supplying, transforming or transmitting electricity at a voltage greater than extra-low voltage
- is operated by electricity at a voltage greater than extra-low voltage
- is part of an electrical installation located in an area in which the atmosphere presents a risk to health and safety from fire or explosion
- is, or is part of a cathodic protection system.
- is prescribed electrical equipment.

Electrical equipment does not include any apparatus, appliance, cable, conductor, fitting, insulator, material, meter or wire that is part of a vehicle if:

- the equipment is part of a unit of the vehicle that provides propulsion for the vehicle
- the electricity source for the equipment is a unit of the vehicle that provides propulsion to the vehicle.

However, prescribed electrical equipment is electrical equipment even if it forms part of a vehicle.

Electrical installation

A group of items of electrical equipment that:

- are permanently electrically connected together
 - o can be supplied with electricity from
 - the works of an electricity entity; or
 - a generating source: or
 - a battery or other storage technology; and
- do not include items that are works of an electricity entity

Term	Description
	Also, an electrical installation is a group of items of electrical equipment that—
	 are permanently electrically connected together; and are used to generate electricity at a voltage greater than extra low voltage; and do not include items that are works of an electricity entity.
Energised (live)	Connected to a source of electrical supply or subject to hazardous induced or capacitive voltages.
Hazard	A situation or thing that has the potential to harm a person. Hazards at work may include noisy machinery, a moving forklift, chemicals, electricity, working at heights, a repetitive job, bullying and violence at the workplace.
Isolated	Disconnected from all possible sources of electricity supply and thereby rendered incapable of being made energised without premeditated and deliberate action.
May	'May' indicates an optional course of action.
Must	'Must' indicates a legal requirement exists that must be complie with.
Person conducting a business or undertaking (PCBU)	A PCBU is an umbrella concept which intends to capture all types of working arrangements or relationships. A PCBU includes a:
	companyunincorporated body or associationsole trader or self-employed person.
	Individuals who are in a partnership that is conducting a business will individually and collectively be a PCBU.
Risk	The possibility harm (death, injury or illness) might occur when exposed to a hazard.
Safety Switch	A safety switch means a device intended to isolate supply to protected circuits, socket outlets or electrical equipment in the event of a current flow to earth that exceeds a predetermined value. The safety switch may be fixed or portable.
Should	'Should' indicates a recommended course of action.
Socket outlet	A device for detachably connecting electrically operated equipment to a power supply. The term 'socket outlet' includes a cord-extension socket attached to a flexible cord that is permanently connected to installation wiring.

Term	Description
Voltage	 Voltage means the difference of potential normally existing between conductors and conductors and earth as follows: Extra-low voltage means voltage that does not exceed 50 volts root mean square (RMS) alternating current (50 V AC RMS) or 120 volts ripple-free direct current (120 V ripple-free DC). Low voltage means voltage that exceeds extra-low voltage and does not exceed 1000 volts RMS alternating current (1000 V AC RMS.) or 1500 volts ripple free direct current (1500 V ripple free DC.). High voltage means voltage that exceeds low voltage.
Volunteer association	A group of volunteers working together for one or more community purposes where none of the volunteers, whether alone or jointly with any other volunteers, employs any person to carry out work for the volunteer association.
Work group	A group of workers established to facilitate the representation of workers by one or more health and safety representatives. A work group may be all workers at a workplace but it may also be appropriate to split a workplace into multiple work groups where workers share similar work conditions or are exposed to similar risks and hazards (e.g. all workers on night shift).
Worker	Any person who carries out work for a person conducting a business or undertaking, including work as an employee, contractor or subcontractor (or their employee), self-employed person, outworker, apprentice or trainee, work experience student, employee of a labour hire company placed with a 'host employer' or a volunteer.
Workplace	Any place where work is carried out for a business or undertaking and includes any place where a worker goes, or is likely to be, while at work. This may include offices, factories, shops, construction sites, vehicles, ships, aircraft or other mobile structures on land or water.

Appendix B—Advantages and disadvantages of non-portable and portable safety switches

Non-portable safety switches

Non-portable (or 'fixed') safety switches are installed at either the switchboard or a fixed socket outlet.

Non-portable safety switches installed at the main switchboard

Non-portable safety switches installed at the switchboard will protect all the wiring and electrical equipment plugged into the relevant circuit(s).

Advantages

- Provide permanent and secure protection against electrical faults, including protection against fixed-wiring faults as well as electrical equipment faults.
- Are more secure as they are usually inaccessible except to any person who holds the key to the switchboard.
- May be cost-effective if the existing switchboard can accept the installation without major modification and safety switch protection is required on circuits supplied from the main switchboard.
- Are usually adaptable as these safety switches can be installed in new, modified or existing electrical installations.

Disadvantages

- A fault in one piece of equipment may unnecessarily shut down entire operations. In some cases this could create greater risks associated with uncontrolled cessation of a work process.
- Fault detection and isolation may be complex because the safety switch protects all sockets past the point where it is installed and may be tripped at any point.
- Installation may be costly if the pre-existing switchboard requires modification.

Non-portable safety switches installed at a socket outlet

These non-portable safety switches are installed at selected locations and provide protection to electrical equipment plugged into the outlet.

Socket outlets protected by non-portable safety switches should be labelled (e.g. by stating 'safety switch Protected' or similar). This will indicate to the person using the socket outlet that a non-portable safety switch is fitted.

Advantages

- Protection against electrical shock is permanent.
- Suitable for areas where the work environment is used in many different ways or difficult to control, including public places.
- Readily accessible for testing and re-setting. This can be a safe and cost-effective alternative if the switchboard option is not reasonably practical.
- Adaptable, as these safety switches can be installed at any fixed socket outlet where the electrical equipment requiring safety switch protection is used.
- Potentially the most cost-effective option because it is permanent, protects everything plugged into it and is easily identified by the user.

Disadvantages

- Fixed-wiring protection only applies to wiring past that socket on the circuit.
- Fault detection and isolation might be complicated as the safety switch may be tripped by a fault at any point past the safety switch on the circuit.
- Damage to the socket outlet will require the safety switch to be replaced.

Relevant considerations in deciding between options for non-portable devices

In deciding between options for non-portable safety switches, you should consider the size of the building or site, its use, and any plans to refurbish, refit or rewire the building.

It may be safer and more cost-effective to ensure all circuits are protected by one or more safety switches rather than selectively installing individual safety switches at some socket outlets to accommodate your current workplace needs, which may change.

Queensland building and electrical safety laws apply when you install new circuits or modify preexisting circuits – for example protecting those circuits with a safety switch consistent with AS/NZS 3000: *Electrical installations* (known as the Australian/New Zealand Wiring Rules), which is subject to some exemptions.

Portable safety switches

These safety switches protect the electrical equipment that is plugged into them.

In some circumstances the most appropriate safety switches may be portable safety switches, particularly to protect mobile workers who do not have fixed places of work and whose person conducting the business or undertaking (PCBU), may have little control over electrical installations where they work.

Workers using hand-held or portable electrical equipment should be advised as to whether the outlets they use are adequately protected by safety switches. If in doubt you should ensure that portable safety switches are provided to these workers and you should take all reasonable steps to ensure they are used.

The use of a portable safety switch in a circuit already protected by a non-portable safety switch has no detrimental effect on the operation of either safety switch.

Portable safety switches—portable plug type

Portable plug-type safety switches can be plugged into a socket outlet to protect a single piece of equipment.

They can be incorporated into a power cable or can be the safety switch unit alone, without a cord.

Advantages

- Provide safety switch protection for electrical equipment used in workplaces where users may be unsure as to whether there is safety switch protection.
- Can be allocated to users rather than to all electrical equipment.
- Can be plugged into existing installations where the electrical equipment requiring protection is to be used.

Disadvantages

- Provide no protection from faults in fixed-wiring.
- May be subject to abuse, so frequent testing is required.
- If not incorporated into a single appliance's power cord, will require additional administrative controls to ensure that workers use them.
- May be very difficult to test if plug-type safety switches are installed directly onto electrical equipment connection cords. For this reason they are not generally recommended.

Portable safety switches —portable stand-alone unit

Portable stand-alone units are safety switches incorporated into a power board. They provide multiple protected socket outlets and can provide safety switch protection to multiple items of electrical equipment from one power board.

Advantages

 Provide safety switch protection for electrical equipment used in workplaces where users may be unsure as to whether there is safety switch protection.

- Can be allocated to users rather than to all electrical equipment.
- Provide a number of protected socket outlets from the one safety switch unit.
- Can be plugged into existing installations where the electrical equipment requiring protection is to be used.

Disadvantages

- Provide no protection from faults in fixed-wiring.
- May be subject to abuse, so frequent testing is required.
- Rely on administrative controls to ensure that workers use the stand-alone units.
- Can be less economical if many items of electrical equipment require protection.

Appendix C—Risks associated with electrical work

Activity Risks

Isolation and access

- Correctly isolating supply but not discharging residual energy (e.g. a capacitive charge may be present in power supplies, single-phase motors or high power factor fluorescent fittings).
- Insulation and equipment failing or partially breaking down.
- Earth connection failing to stop an electric shock in earthed conductive parts when step and touch potentials exist.
- Carrying out the task causes a person, something a person may be handling or something a person is in contact with to intrude into minimum safe approach distances.
- A power system conducting fault current or being subject to high inrush currents.
- Instructions or markings on the parts being inadequate, incorrect or both.
- Using equipment not designed for, or incapable of, an operation (e.g. opening a 'no load bus tie' under load conditions or relying on an open circuit breaker as an isolation point).
- Another person energising circuits while a worker is working on them, or a vehicle hitting a pole.
- Natural elements (e.g. lightning or wind) causing static charges, overhead mains to clash or a high voltage circuit to fall onto a lowvoltage circuit.
- The inter-core capacitive effects of long multi-phase cables.
- Changes to wiring not being reflected in drawings i.e. the drawings are not 'as built' (e.g. a live control or supervision circuit being present though the drawing indicates otherwise).
- If there has been an error in wiring, opening the isolator may not deenergise the switchboard (e.g. if incorrect connection (incorrect polarity) occurred in the service to an installation, opening the main switch will open the neutral circuit rather than the active circuit).
- Intentionally disabling an interlock to perform a task (e.g. opening the shutter of a 'rackable' circuit breaker for testing to prove it has been de-energised in the orifice).
- Inadvertently disabling an interlock while performing a task (e.g. in a switchboard with an integrated circuit breaker, isolator and earth switch, the operator accidentally moving the isolator into the earthed position).
- Poor direction and insufficient knowledge. For example a worker is instructed to apply a set of earths and short circuits at a Ring Main Unit (RMU). The worker correctly observes the isolator is open, however, they assume the earth switch can be closed because the isolator is open. As most RMUs are configured so the earth switch earths the cable, not the busbar, the worker could be earthing and short-circuiting a live circuit.
- When applying a set of portable earths and short-circuits, accidental
 or inadvertent contact is made with live parts. If this occurs, the
 worker is using a device that is conducting fault current.
- The threshold value (lowest level of indication or reading) of a test device causing a misleading interpretation of a test to prove it is deenergised. Depending on the device used, an indication that parts are

- not energised in a high voltage situation does not mean that low-voltage and direct current voltages are absent.
- Application of earthing and short-circuiting devices that depend on a conductive path through a fuse or circuit breaker that is not fit for purpose.
- Ineffective connection to the general mass of the earth (e.g. the electrode, grid or temporary electrode that the earth and short circuits relies upon in a situation where a single phase becomes energised).
- Application of the short circuit portion of portable earthing devices prior to the earth tail being connected to the earth.
- Arcing and splattering associated with the application of earths and short circuits. The arcing or splattering may result from using the device in situations that range from energised conductors to residual energy such as capacitance. If the parts are energised, the worker can draw the arc from one phase to the other, causing a phase-tophase fault.
- A potential electric shock path existing once the earth tail is connected to earth. A worker may touch another live part and the earthed connector at the same time (e.g. in a Common Multiple Earthed Neutral (CMEN) area). Even when working on high voltage, contact between the earthed connector and a low-voltage phase can cause an electric shock.

Working near sources of arcing, explosion or fires

Arcs, explosions and electrical faults can cause burns. Workers should be protected from the effects of burns. Examples of situations where arcs, explosions and electrical faults can cause burns include:

- materials providing a conductive path between sources of potential, (e.g. uninsulated tools falling across busbars)
- abnormal conditions on circuits such as:
 - lightning striking mains
 - circuits of different voltages touching each other (e.g. high voltage contacting low-voltage circuits)
 - high voltage in the secondary circuit of a current transformer if an open circuit occurs when current is flowing in the primary circuit.
- abnormally high voltages when synchronising different supplies. For example if the waveforms are 180° out of phase, twice the peak-topeak voltage may be imposed.
- voltage multiplication effects, including:
 - ferro-resonance where the capacitive and inductive components of underground cables and transformers can significantly increase voltages when single-phasing occurs
 - re-strike can occur if capacitors are energised, de-energised and re-energised in rapid succession.
- leakage or electrical discharge causing insulation to be compromised (e.g. a combination of a build-up of contaminants on insulators, wet weather or tracking through air voids in pitch filled insulating chambers).
- failure of insulating mediums.

Working in unsafe atmospheres

After faults and fires, often in emergencies, electrical workers may be exposed to unsafe atmospheres. Toxic gases and lack of oxygen can

Activity

Risks

cause illness and death. General workplace health and safety control measures should be used in these situations.

The method of extinguishing fires should be addressed. Typically, carbon dioxide or powder type devices are used against electrical fires. Extinguishers including water, foam and wet chemical should not be used as they significantly increase the risk of electric shock.

Modifying or repairing existing low-voltage electrical installations

- Electrical drawings/tables not reflecting 'as installed' installations.
- More than one source of supply or energised circuit available on the premises or at the equipment.
- The supply becoming energised during the work.
- Machinery starting automatically after supply is restored.
- Managing metallic shavings (swarf) ingress into conductive parts of equipment.
- A conductor considered to be de-energised is found to be energised.
- Old installations (e.g. where several modifications have been made, circuits have not been identified, or insulation has deteriorated).
- Voltages on disconnected conductors, particularly neutrals.
- The rise in the earth potential due to a high impedance return path to the distribution neutral in installations where the Multiple Earthed Neutral (MEN) system is used,
- Lack of information about isolation, sources of supply or the location of electrical conductors.
- Lack of clear safe access to locate electric cables (other hazards may be present such as exposed conductors).
- Damage to conductors in metallic conduits where earthing continuity of the conduit has not been maintained.
- Equipment located in hazardous areas, which includes bolt-on or screw-on covers, can be dangerous if opened without obtaining specialist advice.
- Working alone on energised equipment.
- Drilling into switchboards/electrical enclosures.
- Contact with cables in walls, floors or roof spaces.
- Contact with cables during excavation work or cutting/drilling concrete.
- Exposure to asbestos material/switchboards.
- Variable frequency devices.
- Multiple circuits located within the one conduit.
- Use of conductive/flammable cleaning solvents creating an explosive atmosphere.

Testing and fault finding low-voltage equipment and installations

Risks arise as it is difficult to find faults or malfunctions in electrical equipment when the circuits are not energised or when the equipment is not operating, especially if feedback circuits or sensors are involved.

Risks can include:

- electrical drawings/tables not reflecting 'as installed' installations
- exposed energised terminals or conductors
- terminals or conductors being energised under different conditions of operation of the equipment
- loose or disconnected test leads or wiring becoming energised

Activity

Risks

- test equipment and leads bringing electrical hazards closer to the worker
- test equipment inappropriate for the task (particularly test probes)
- inadequate test points
- inadvertent attempts by other people to start machinery
- incorrect or poorly maintained testing instruments
- inadequate knowledge of equipment or causes of faults
- lack of information about circuits or equipment
- equipment located in hazardous areas, which includes bolt-on or screw-on covers, can be dangerous if opened without obtaining specialist advice
- testing or fault finding alone on energised equipment
- testing or fault finding in cramped or restricted work situations
- rotating or moving machinery (crush hazards)
- overriding interlocks or forcing control equipment
- re-setting protective devices in energised switchboards
- electrical installations where unauthorised electrical work has been undertaken.

High fault currents —working, testing or fault finding energised

When working, testing or fault finding on energised electrical equipment, a fault current of up to 20 times the rated current of the supply transformer can flow for a short duration during fault conditions.

Arcs can have the energy to cause an explosion and/or melt metallic switchboard cubicles and equipment. Arcs may cause severe burns to the skin and flash burns to the face and eyes. Inhaled hot gases and molten particles can cause serious internal burns to the throat and lungs. Injury can also occur through the impact from flying debris and dislodged components. Circuit protection devices may not operate in such circumstances.

Testing, fault finding or working on or near low voltage equipment

- Voltages between phases and between phases and neutral.
- Voltages between phases and earth.
- Voltages across open switch contacts (e.g. voltage across a light switch on an incandescent lighting circuit or the voltage across a bus tie where one side is de-energised).
- Voltages on disconnected conductors (particularly neutrals).
- Voltages from sources near the work being performed, for example:
 - working on a remote area power supply where both a.c. and d.c. voltages may be present
 - repairing lights on a shop fascia when overhead powerlines are nearby
 - working on transducer circuits when other a.c. and d.c. circuits are present
 - working on a power system with multiple circuits that may be of multiple potentials.
- Voltages on the circuit being worked on from other sources including:
 - illegal connections or reconnections
 - o uninterruptible power supplies (UPS) and backup supplies
 - o motor generators or alternators
 - o d.c. on a.c. circuits or a.c. on d.c. circuits
 - harmonics (e.g. 3rd harmonic 150 Hz in neutrals and earths where there is a large fluorescent light load and switch mode power supplies)

- back Electromotive Forces (EMF) from collapsing magnetic fields or rotating machinery
- o solar panels or photovoltaic.
- Voltages across undischarged capacitors.
- Voltages across the secondary terminals of transformers, including current transformers.
- Voltages caused by static electricity, leakage or discharge, or lightning.
- Voltages between energised exposed conductors and the surrounding environment (including metalwork, damp situations, other conductive surfaces and persons nearby).
- Voltages between parts, or open-circuited parts of one earth system, or voltages between different earthing systems.
- Induced voltages from sources other than the circuit being worked on, (e.g. nearby circuits or radio frequency transmitters).
- Multiple supply sources (more than one source of supply or energised circuit may be available on the premises), for example 'essential services' on a switchboard, emergency backup generators or UPS.
- Electrical testing or operating equipment with open enclosures in hazardous areas, as defined by AS/NZS 3000: Electrical installations (known as the Australian/New Zealand Wiring Rules).
- The potential (voltage) between parts of the earth in MEN systems can change, sometimes causing electric shocks. The changing earth potential can be due to a number of causes including a high impedance return path to the low-voltage distribution neutral, faults on other parts of the power system or lightning strikes.
- Incorrect wiring connections (e.g. transposing active and neutral, commonly referred to as incorrect polarity).
- Switched off circuits becoming energised.
- Faulty equipment (e.g. the frame of faulty equipment becoming energised).
- Step and touch potentials and transferred earth potentials.
 Transferred earth potentials often result from system faults.
- Hygroscopic materials that become conductive (e.g. fertiliser dust).

Activity

Risks

Other hazards

- Working at heights and danger of falling objects.
- Removal of cover plates near energised equipment (e.g. escutcheon plates).
- Confined spaces (where there may be a hazardous atmosphere).
- Inadequate light to work safely.
- Lack of ventilation leading to uncomfortable, hot and humid working conditions.
- Excessive worker fatigue (e.g. due to pressure of deadlines or other factors).
- Obstacles to getting the equipment switched off.
- Using a gas flame near exposed electrical conductors (a flame is a conductor).
- Using conductive or flammable cleaning solvents.
- Temperature rise as a result of combustion.
- Cramped working conditions, including cable trenches and cable pits.
- Explosive atmospheres.
- Use of conductive tools and equipment (e.g. metallic tape measures and rulers).
- Electric tools and equipment (e.g. hand lamps, drills, saws, torches and test instruments).
- Personal effects (e.g. rings, jewellery, watches, pens, cigarette lighters, matches, hearing aids, mobile phones and pagers, transistor radios and similar).
- General work activities (e.g. welding, cutting, brazing, using hand saws, drilling of all types, hammering and chiselling).
- Hot metal surfaces due to drilling, grinding or welding.
- Excavation associated with electrical work.
- Molten metal from arcs.
- Asbestos material/switchboards.
- Polychlorinated biphenyl (PCB) in transformers, capacitors, electric motors.

Appendix D—Preventative actions checklist

This checklist will help you to identify hazards associated with electrical work and to develop safe work methods.

If you answer 'NO' to any question you are not following best practice and may be in breach of your ES duties.

Part 1: Initial assessment	Yes	No
Can the work be undertaken while the electrical equipment is de-energised?		
If Yes, go to Part 2. If No, is it: necessary in the interests of health and safety that the electrical work is carried out on the equipment while the equipment is energised?		
Or necessary that the electrical equipment to be worked on is energised in order for the work to be carried out properly?		
Or is it necessary for the purposes of electrical testing required under section 15 of the ES Regulation?		
Or are there no reasonable alternative means of carrying out the work?		
If your answer to any of these is 'yes' go to Part 3 after considering whether part of the installation or equipment may be de-energised while the work is carried out. If you cannot answer 'yes' to any of these go to Part 2—you must work deenergised.		
Part 2: Work de-energised	Yes	No
Do you have approved test instruments suitable for the task?		
Have you checked that the test instruments are functioning correctly?		
Have you isolated the supply, for example by switching off?		
Have you conclusively tested that the equipment is de-energised?		
Note: testing to ansure the equipment is do energised is considered		

Note: testing to ensure the equipment is de-energised is considered 'energised electrical work' and must be carried out in accordance with the requirements for such work.

Go to Part 4.

Part 3: Work on energised equipment	Yes	No
Has a risk assessment been conducted by a competent person which identifies all electrical hazards and non-electrical hazards, both actual and potential?		
Is the work area clear of obstructions to allow for easy access and exit?		
Is the isolation point clearly marked or labelled, clear of obstructions so as to allow for easy access, and capable of being operated quickly?		
Has the person with management or control of the workplace been consulted about the proposed electrical work?		
Do you have a safe work method statement for the task at hand? This should state the control measures required to eliminate or minimise the risks.		
Have you ensured the person carrying out the work is a competent person?		
Have you ensured that the person carrying out the work has tools that are suitable for the work, properly tested and maintained in good working order?		
Have you ensured that the person carrying out the work has testing equipment that is suitable for the work, properly tested, and maintained in good working order?		
Have you ensured that the person carrying out the work has PPE that is suitable for the work, properly tested and in good working order? (e.g. safety helmet and boots, insulating gloves).		
Do you have the appropriate insulating mats and sheeting?		
Is a safety observer present? Note: a safety observer is not required for electrical work if it only involves testing and the risk assessment shows that there is no serious risk associated with the work.		
Are the necessary first aid facilities provided and accessible and are unauthorised persons prevented from entering the work area?		
Remember: Do the work very carefully. Follow the safe work procedures. Assume all exposed conductors are energised.		
Part 4: After completing the work	Yes	No
Have the installations/circuits/equipment been restored to a safe and operable condition?		
Have all tags and locking-off devices been removed?		